H.E.Savill

Period Cabinet Fittings



Fine fittings for fine furniture



Antique Brass (Ant)



Polished Brass (Pol)

Contents

| Introduction | 1 |
|----------------------------------|---------|
| Illustrations of Types of Handle | 2 |
| Cabinet Handles | 3 - 4 |
| Oval Plate Handles | 4 - 6 |
| Plate Handles | 7 - 8 |
| Pierced Plate Handles | 9 - 10 |
| Engraved Plate Handles | 11 |
| Ring Handles | 11 - 12 |
| Drop Handles | 13 - 14 |
| Knobs | 15 |
| Wardrobe & Pedestal Handles | 16 |
| Escutcheons | 17 - 20 |
| Locks & Keys | 20 - 22 |
| Furniture Illustrations | 23 – 24 |
| Castors | 25 - 26 |
| Furniture Illustrations | 27 |
| Hinges | 28 |
| Military Chest Fittings | 29 - 30 |
| Table Fittings & Catches | 30– 31 |
| Drawer Pulls | 32 |
| Card Frames | 32 |
| Stays | 33 |
| Bolts | 33 |
| Clock Ornaments | 34 |
| Victorian & Edwardian Handles | 35 |
| The Bentley Collection | 36 |
| The Georgian Suite | 37 |
| Door Fittings | 38 |
| Classics in Chrome | 39- 40 |
| Supplementary Brasses | 41 |
| History of Furniture Brasses | 42 |
| English Furniture Periods | 43 |
| About Brass | 44 |
| Finishes | 45 |
| Translations | 46 |
| Glossary | 47 |
| How to Order | 48 |
| | |



Our beautiful hand finished fittings are unique. All made in England using original patterns and the finest materials, our products are generally acknowledged to be the best in the world. Authentic, solid and decorative, they are the perfect complement to antique restoration and period furniture manufacture.

Our products include: clock ornaments, door furniture, drawer pulls, escutcheons, handles, hinges, knobs, locks, military chest fittings, table fittings and many other items. Full details of our service are on our website <u>www.hesavill.co.uk</u> If you would like to discuss your requirements further, we shall be delighted to advise you on the best options for your project.

With an extensive stock of over 1,000 different patterns and sizes we can usually despatch your order by return. Our Bespoke Service inevitably takes a little longer but again delivery is rapid and we do our best to help you achieve that unique look or special finish as quickly as possible.

H. E. Savill Period Cabinet Fittings is a well established family business which has provided a highly acclaimed service to the period furniture industry in many parts of the world for over a hundred years. Our enterprise owes its origin to a passion for English antique furniture, its beautiful proportions and skilled craftsmanship. This is our heritage. We delight in sharing it with others and we are keen to enable discerning collectors, restorers and designers to enjoy the fine fittings that such furniture deserves.

We present our new Catalogue to you with our compliments and look forward to hearing from you whenever you require our service.

H. E. Savill Period Cabinet Fittings (Incorporating A. J. Longmore & Son est. 1901)





Illustrations of Types of Handle



Pear drop

P.13

Mid- to late 17th century.



William and Mary. Split tail P.13



William and Mary and up to mid-18th century P.11



William and Mary. Ring P.13



Early Queen Anne. Solid backplate P.8



Late Queen Anne. Pierced backplate P.10



Mid-Georgian. French influence



Early Georgian.

Elaborately

pierced back-

plate

P.10



Mid-Georgian.

Cabinet handle

P.3



Mid-to late

Georgian.

Plain loop

P.3

P.3

Mid-Georgian. Chinese influ-

ence

P.9

Mid-Georgian to 1800. Dutch drop P.14

Mid-to late Georgian. Cabinet handle P.3





Late Georgian. Ring P.11



Late Georgian. Stamped Plate handle P.6



Late Georgian and Regency. Knob P.15

Regency to William IV. Lion mask with ring. P.12



Early Victorian and up to 1900. Drawer pull P.30

Cabinet Handles

The quintessential antique brass cabinet handle. Timeless, elegant and well proportioned, this classic design suits furniture of any period from the 18th century onwards.

Sizes are centre-to-centre of bolts.



S.1806 2.1/2" (64mm) 3" (76mm) 3.1/2" (89mm) 4" (102mm)



S.1686 2" (51mm) 2.1/4" (57mm) 2.1/2" (64mm) 2.3/4" (70mm) 3" (76mm) 3.1/4" (82mm) 3.1/2" (89mm) 3.3/4" (95mm) 4" (102mm)



S.1685 2" (51mm) 2.1/4" (57mm) 2.1/2" (64mm) 2.3/4" (70mm) 3" (76mm) 3.1/4" (82mm) 3.1/2" (89m) 3.3/4" (95mm) 4" (102mm)



S.1684 2.1/2" (64mm) 3" (76mm)



S.1689 2.1/2" (64mm) 3.1/4" (82mm) 3.5/8" (92mm)



S.1693 2.1/2" (64mm) 3" (76mm)



S.1682 3" (76mm) 3.1/2" (89mm) 4" (102mm)





S.1687 3.1/4" (82mm) 3.1/2" (89mm)



S.1691 3.1/4" (82mm) 3.1/2" (89mm)



S.1688 2.1/2" (64mm) 3.1/4" (82mm) 3.1/2" (89mm)



S.1692 3.1/4" (82mm)

Cabinet Handles



S.2920 2.1/2" (64mm) 3.1/4" (82mm) 3.5/8" (92mm) 4" (102mm)



S.1734 3.3/8" (86mm)



S.8374 3" (76mm) 3.1/2" (89mm)



S.9106 3.1/4" (82mm) 3.3/4" (95mm)



S.1695 3.1/4" (82mm)

Oval Plate Handles

S.1837

2.1/2" (64mm) 3" (76mm)

3.1/2" (89mm) 4" (102mm)

Another classic style much used in the 17th and 18th centuries. These detailed neo-classical patterns provide the "Hepplewhite look".

A perfect replacement handle. The size and shape of plate covers old drill holes and plate markings very effectively.

The tools and patterns used today are the originals employed by the early producers of brass handles in Birmingham, the traditional heart of British manufacturing.

Authentic designs that age beautifully and will appreciate in value as they do so.

Sizes are overall width across plate.



O.1628 3" (76mm)



O.1629 3.3/8" (86mm)



O.1630 3.1/2" (89mm)

Oval Plate Handles



O.1631 3.3/8" (86mm)



O.1634 2.1/2" (64mm) 3.1/4" (82mm) 3.3/4" (95mm) 4.1/2" (115mm)



O.1784 1.5/8" (41mm) 2.1/2" (64mm)



O.2037 2.5/8" (67mm) - Cast



O.1646 3.1/2" (89mm) 4.1/4" (108mm)



O.1632 2.1/2" (64mm) 3.1/2" (89mm) 4.1/2" (115mm)



O.1635 2.1/2" (64mm) 3.1/2" (89mm) 4.1/4" (108mm)



O.1641 3.3/8" (86mm)

O.1644

3.1/2" (89mm)



O.1633 2" (51mm) 2.1/2" (64mm) 3" (76mm) 3.1/2" (89mm) 3.3/4" (95mm)



O.1638 3" (76mm)



O.1642 3.1/2" (89mm)



O.1645 3.5/8" (92mm)



O.1649 3" (76mm)

H.E.Savill . England

O.1647

3.1/2" (89mm)

Oval Plate Handles



O.1650 3.1/2" (89mm)



O.1657 3.3/8" (86mm)



O.1654 3.3/8" (86mm)



O.1662 2.1/2" (64mm) 3" (76mm) 3.1/2" (89mm)



O.1655 3.3/4" (95mm)



O.1664 3.3/8" (86mm)



Georgian chest of drawers using our fittings O.1632 oval plate O.1649 oval plate 1612E escutcheon





O.1670 4.1/2" (115mm)



O.1788 3" (76mm)



O.9252 2.1/2" (64mm) 3" (76mm)



O.2943 2.1/2" (64mm) 3.1/2" (89mm) 4.1/4" (108mm)



O.1787 2.1/4" (57mm) 3" (76mm) 3.1/2" (89mm)



R.1640 3" (76mm) 3.3/4" (95mm)

Plate Handles

A range of plain, fretted and engraved plate handles dating from the 17th and 18th centuries.

Classic Georgian designs including: Chinese Chippendale, Sheraton and neo-classical patterns from Robert Adam and William Kent.

Some matching escutcheons shown on pages 17-20.

Attached with separate grips, pommels, threads and nuts (in the traditional way)

Sizes are width across plate.



Q.1509 2.1/2" (64mm) 3" (76mm) 3.1/2" (89mm) 4" (102mm) 4.1/2" (115mm) Escutcheon



Q.1518 2.1/2" (64mm) 3" (76mm) 3.1/2" (89mm) 4.1/4" (108mm)



Q.1545 3.1/2" (89mm) 4.1/4" (108mm)



Q.1514 3.1/2" (89mm) 4.1/4" (108mm)



Q.1534 3" (76mm) 3.1/2" (89mm) 4" (102mm) 4.1/2" (115mm) Escutcheon



Q.1546 2.1/2" (64mm) 3" (76mm) 3.1/2" (89mm) 4" (102mm)



Q.1500 3.1/2" (89mm) 4" (102mm) 4.1/2" (115mm) Escutcheon



Q.1515 3" (76mm) 3.5/8" (92mm) Escutcheon



Q.1536 3" (76mm) 3.1/2" (89mm) 4" (102mm) 4.1/2" (115mm) Escutcheon



Q.1550 3" (76mm) 3.5/8" (92mm) 4.3/8" (111mm) Escutcheon

Plate Handles



Q.2940 3.1/2" (89mm) 4" (102mm) 4.1/2" (115mm)



Q.1866 3.1/2" (89mm)



Q.1792 2" (51mm) 2.1/2" (64mm) 3" (76mm) 3.1/2" (89mm)



Q.1868 3" (76mm) 3.5/8" (92mm) 4.3/8" (111mm) Escutcheon



Q.1823 4.1/4" (108mm)



Q.1926 3.1/4" (82mm)

Georgian-style pedestal desk using our brass fittings. Q.1868 plate handles.



Q.1944 3.1/2" (89mm)



Q.1956 4" (102mm)



Q.2923 4" (102mm) 4.5/8" (117mm)





Q.1960 3" (76mm) Escutcheon



Q.2924 4" (102mm)



Q.1975 4.1/2" (115mm) 5.1/2" (140mm) Escutcheon



Q.2925 3.1/8" (79mm) 3.5/8" (92mm)

Brass handles fretted to create the oriental Chinese Chippendale style which was fashionable in the 18th century.

Much used in antique furniture restoration and furniture manufacture today. These exquisite fittings are striking in any finish and against any colour of wood.

Sizes are width across plate



P.1511 3.1/2" (89mm) 4" (102mm)



P.1512 2.1/2" (64mm) 3" (76mm) 3.1/2" (89mm) 4" (102mm) Escutcheon



P.1520 3.1/2" (89mm) 4.3/8" (111mm)



P.1529 3" (76mm) 3.5/8" (92mm)



P.1522 3.1/4" (82mm)



P.1524 4.1/2" (115mm)



P.1526 3.3/8" (86mm) Escutcheon



P.1530 3.3/4" (95mm)



P.1528 3.1/2" (89mm) 4" (102mm)



P.1535 3" (76mm) 3.1/2" (89mm) 4" (102mm)

Pierced Plate Handles



P.1539 3.1/2" (89mm)



P.1556 4.3/8" (111mm)



P.1543 4" (102mm)



P.1832 3.1/2" (89mm)



P.1548 3" (76mm) 3.1/2" (89mm)



P.1927 2.7/8" (73mm)



P.1982 4" (102mm)



P.2002 3.7/8" (98mm)



P.1886 4" (102mm)



Georgian chest of drawers using our fittings P.1512 pierced plate handle DD.1738 drop.

Engraved Plate Handles

Solid plate handles decorated with engraving. Most of this range dates from the 18th century. Some matching escutcheons shown on pages 17 - 20.



W.1503 2.3/4" (70mm) 3" (76mm) 3.5/8" (92mm) 4" (102mm) 4.1/2" (115mm) Escutcheon



W.1504 3.1/4" (82mm)



W.1505 3" (76mm) 3.5/8" (92mm) Escutcheon

W.1540

4" (102mm) 4.1/2" (115mm)

Escutcheon



W.1506 2.1/2" (64mm) 3.1/2" (89mm) 4.1/4" (108mm)



W.1833 2.3/4" (70mm)



W.1516 2.1/2" (64mm) 3.1/8" (79mm) 3.1/2" (89mm)



W.1928

3.1/4" (82mm) 3.1/2" (89mm)

4" (102mm)

Ring Handles

-

W.7920 3" (76mm)

18th century neo-classical and Georgian period designs.

Used in reproduction antique furniture manufacture and restoration as well as on modern furniture such as drinks cabinets, television chests, DVD cabinets etc.

Sizes are diameter of plate



Sheraton-style sideboard using our brass fittings R.1676 ring handle, 1612E escutcheon

Ring Handles



R.1668 1.1/2" (38mm) 2" (51mm) 2.1/2" (64mm)



R.1671 1.3/8" (35mm) 2" (51mm) 2.1/2" (64mm)



R.1672 1.1/4" (32mm) 1.1/2" (38mm) 2" (51mm) 2.1/2" (64mm)



R.1770 1.3/8" (35mm) 2" (51mm) 2.1/2" (64mm)



R.8253 1.3/8" (35mm) 1.7/8" (48mm)



R.631 1.1/2" (38m) 2" (51mm)



R.3076 1.1/2" (38mm) *Centre Fixing*



R.1676

1" (25mm) 1.1/4" (32mm)

1.1/2" (38mm) 1.3/4" (45mm)

2" (51mm) 2.1/4" (57mm)

R.1779 1.1/2" (38mm) 2" (51mm) 2.1/4" (57mm)



R.8026 1.1/4" (32mm) 1.1/2" (38m) 1.3/4 (45mm) 2" (51mm)



R.5130 1.1/2" (38mm) 2" (51mm)



R.3078 1.1/2" (38mm) *Centre Fixing*



R.1659 2" (51mm) 2.3/8" (60mm)



R.1780 1.1/2" (38mm) 2" (51mm)



R.2759 1.1/2" (38mm) 1.7/8" (48mm) *Centre Fixing*



R.1666 1.1/2" (38mm) 1.3/4" (45mm) 2" (51mm) 2.1/4" (57mm) 2.5/8" (66mm)



R.1750 2" (51mm)



R.9144 1.3/4" (45mm)



R.4350 1.1/2" (38mm) 2" (51mm) 2.1/2" (64mm)



R.1667 1.3/8" (35mm) 2" (51mm2.1/2" (64mm) Escutcheon

Some of these designs date from the Restoration period beginning in the 1600s. Others are from the early 18th century William and Mary period.

The Dutch drop is widely used on reproduction antique desks, bureaus and secretaires.

Many of these designs also work well in modern settings.

Sizes are length of drop



D.1697 1.3/8" (35mm)



D.1717 1.1/2" (38mm)



D.1898 2" (51mm) Escutcheon



D.1699 1.3/8" (35mm) Escutcheon



D.1924 1.3/8" (35mm) Escutcheon



D.1701 1.1/4" (32mm) 1.3/4" (45mm) Escutcheon



D.1726 1.3/4" (45mm) Solid Drop



D.1930 1.3/8" (60mm)



D.1705 2" (51mm) 2.1/4" (57mm)



D.1729 2" (51mm) 2.1/4" (57mm) Solid Drop



D.1952 1.5/8" (41mm) 2" (51mm) 2.1/2" (64mm) Solid Drop



D.1706 2" (51mm) 2.1/4" (57mm) Escutcheon



D.1731 1.1/2" (38mm)



D.1963 1.1/2" (38mm) 2" (51mm) 2.1/2" (64mm) Solid Drop

Drop Handles



D.1762 1.1/2" (38mm) 1.5/8" (41mm) 1.3/4" (45mm)



D.1892 2" (51mm)



1.3/8" (35mm)



D.1972 1.3/4" (45mm) Solid Drop



D.1891 2" (51mm)



D.1893 1.3/4" (45m) 2.1/4" (57mm)



D.1737 1.3/8" (35mm)



D.1894 1.1/4" (32mm) 1.1/2" (38mm) 1.3/4" (45mm) 2" (51mm) 2.1/4" (57mm)



D.3098 2" (51mm)



D.2606 Georgian Drop

D.2606 & D.2633 1.1/4" (32mm) 1.1/2" (38mm) 2.1/4" (57mm) 2.1/2" (64mm) Available in bolt and nut or face fixing (F.F. illustrated)



D.2633 Georgian Drop



DD.1738 Dutch Drop 1/2" (13mm) 5/8" (16mm) 3/4" (19mm) 1" (25m) woodscrew fitting

1.1/4" (32mm) 1.1/2" (38mm) *M4 thread fitting*



AD.1739 Axe Head Drop 5/8" (16mm) 3/4" (19mm) 1" (25mm) woodscrew fitting

1.1/4" (32mm) 1.1/2" (38mm) *M4 thread fitting*



G.1740 Glass Screw (for mirror movement fittings) 5/8" (16mm) 3/4" (19mm) 1" (25mm) 1.1/4" (32mm) 1.1/2" (38mm)



CT.1742 Cupboard Turn 3/4" (19mm) 1" (25mm) 1.1/4" (32mm) 1.1/2" (38mm)

Knobs

Classic reproduction antique knobs mainly from the Chippendale and Sheraton periods. Suitable for all ages of furniture from the 18th century to today.

The plainer knobs work well in modern kitchens and bathrooms in nickels and chromes.

Woodscrew or bolt & nut fixing. * Smaller sizes in woodscrew face-fixings only



K.1875 7/8" (22mm)



K.1743 *1/2" (13mm) *5/8" (16mm) *3/4" (19mm) 1" (25mm) 1.1/4" (32mm) 1.1/2" (38mm) 2" (51mm)



K.2368 7/8" (22mm) 1.1/4" (32mm)



K.1285 1" (25mm) 1.1/4" (32mm)



K.2124 3/8" (9mm) 1/2" (13mm) 5/8" (16mm) 3/4" (19mm) 1" (25mm) 1.1/4" (32mm)

CT.2926 Cupboard Turn 1" (25mm) 1.1/4" (32mm) 1.1/2" (38mm)



K.1919 *1/2" (13mm) *5/8" (16mm) *3/4" (19mm) 1" (25mm) 1.1/4" (32mm) 1.1/2" (38mm)



K.12064 1.1/4" (32mm)



K.2105 3/8" (9mm) 1/2" (13mm) 5/8" (16mm) 3/4" (19mm) 1" (25mm) 1.1/4" (32mm)





K.2039 1" (25mm) 1.1/4" (32mm) 1.1/2" (38mm)

K.1920

1" (25mm)

1.1/4" (32mm)

K.2325 (Oval)

1.1/4" (32mm)

1.1/2" (38mm)



K.1368 1.1/4" (32mm)



K.897 *3/4" (19mm) 1" (25mm)



K.2926 (Hollow) 1/2" (13mm) 3/4" (19mm) 1" (25mm) 1.1/4" (32mm) 1.1/2" (38mm) * Woodscrew fixing only

K.3004 (solid) 3/4" (19mm) 1" (25mm) 1.1/4" (32mm) 1.1/2" (38mm)

H.E.Savill . England

Most of these vertical fitted handles match the cabinet and plate handles.

Pedestal handles are surface mounted with brass pins.

Wardrobe handles have a square spindle on the back to operate the lock.

With or without keyhole



1686 P or W Ped 2.5/8" x1.1/8" (67mm x 28mm)

Ward 3.7/8" x1.3/8"

(98mm x 35mm)



1509 P or W Ped 3.1/4" x7/8" (82mm x 22mm)

Ward 4" x1.1/8"

(102mm x 28mm)



1512 P or W Ped 3.1/4" x1.1/8" (82mm x 28mm)

(95mm x 32mm)



1701 P or W Ped 3.5/8" x1.1/8" (92mm x 28mm)

Ward 3.3/4" x1.1/4" Ward 4.3/4" x1.1/2" (121mm x 38mm)



1685P 3.1/4" x 1" (82mm x 25mm)



1680P Ped 3" x 3/4" (76mm x 19mm)



1695P 3.1/4" x 1.1/8" (82mm x 28mm)



1762 P Ped 3.1/2" x 1.1/4" (89mm x 32mm)



3098P 3.1/4" x 1" (82mm x 25mm)



1503P 3.1/4" x 7/8" (82mm x 22mm)



3068P 3.1/2" (89mm)



3070P 3.1/2" (89mm)



3071P 4.1/2" (115mm)



3562P 3.1/2" (89mm)



3561P 3.7/8" (98mm)



3564P 3.3/4" (95mm)

Escutcheons

Many of these decorative keyhole covers match the cabinet and plate handles.

Used on traditional restoration pieces and reproduction antique furniture.

Supplied with brass fixing pins.

Sizes are width by height



1550E 3" x 2.3/8" (76mm x 60mm) 3.5/8" x 2.5/8" (92mm x 67mm)



1558E 3.1/8" x 2" (79mm x 51mm)



1559E 2.1/8" x 1.1/2" (54mm x 38mm) 3" x 1.7/8" (76mm x 48mm) 3.1/2" x 2.3/8" (89mm x 60mm)



1563E 2.5/8" x 1.1/8" (67mm x 28mm)



1564E 3" x 2" (76mm x 51mm) 3.1/2" x 2.1/8" (89mm x 54mm) 4" x 2.1/2" (102mm x 51mm)



1567E 1.5/8" x 2.1/8" (41mm x 54mm)



1568E 1.1/4" x 2.1/8" (32mm x 54mm)



1575E 2.1/4" x 1.3/4" (57mm x 45mm)



1577E 1.1/4" x 1.3/4" (57mm x 45mm)



1579E 2.1/2" x 2.5/8" (64mm x 67mm)



1580E 7/8" x 2.3/8" (22mm x 60mm)



1584E 2.1/2" x 1" (64mm x 25mm)



1586E 1.1/4" x 1.5/8" (32mm x 41mm) 1.5/8" x 1.3/4" (41mm x 45mm)



1587E 1.1/2" x 1.5/8" (38mm x 41mm)



1588E 1.1/2" (38mm)



1594E 1.1/8" x 1.3/8" (28mm x 35mm) 1.3/8" x 1.7/8" (35mm x 48mm)



1596E 2.3/8" x 1" (60mm x 25mm)

Escutcheons



1597E 1.1/2" x 2.3/8" (38mm x 60mm)



1598E (Horizontal) 1.1/2" x 1.1/8" (38mm x 28mm)

1598E (Vertical) 1.1/8" x 1.1/2" (28mm x 38mm)



1599E 1.3/8" x 1.3/4" (35mm x 45mm)



1600E 2.3/4" x 1" (70mm x 25mm)

1603E

7/8" x 3.1/8"

(22mm x 79mm)



1608E 2.5/8" x 1.5/8" (67mm x 41mm) 3" x 1.3/4" (76mm x 45mm) 3.1/2" x 2" (89mm x 51mm)



1570E 1.1/4" x 5.1/2" (32mm x 140mm)



1624E 7/8" x 3.1/4" (22mm x 82mm)



1572E

7/8" x 3.1/8"

1818E 1.1/4" x 4.7/8" (32mm x 123mm)



1574E

3/4" x 4.1/4"

(19mm x 108mm)

1852E 1" x 4.3/4" (25mm x 121mm)

1613E 1" x 1.1/2" (25mm x 38mm)



1908E

3/4" x 2.3/4"

(19mm x 70mm)

1906E

1" x 3.3/4"

(25mm x 95mm)

1616E 3" x 1.7/8" (76mm x 48mm)



1621E 1" x 3.1/8" (25mm x 79mm)



1916E 1.1/8" x 3.5/8" (28mm x 92mm)



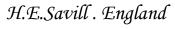
1620E 2.3/8" x 1.7/8" (60mm x 48mm)



1610E 1.1/2" x 1.5/8" (38mm x 41mm)



1612E (internal size) 1/2" (13mm) 5/8" (16mm) 3/4" (19mm) 7/8" (22mm) 1" (25mm)



Escutcheons



1622E

1.7/8" x 1.1/8"

(48mm x 28mm)

1764E

2.3/8" x 1.7/8"

(60mm x 48mm)

1905E

1.1/4" x 1.3/4"

(32mm x 45mm)

1.3/4" x 2.1/8"

(45mm x 54mm)

1904E

2.7/8" x 2.1/2"

(73mm x 64mm)

1915E

1.3/8" (35mm)

1623E 3.5/8" x 2" (92mm x 51mm)



2.1/2" x 1.1/2"

(64mm x 38mm)



1626E 1.3/8" x 2.1/4" (35mm x 57mm)



1763E 3.1/2" x 1.7/8" (89mm x 48mm)



1829E 1.1/4" x 1.5/8" (32mm x 41mm)



1.5/8" x 2.1/4" (41mm x 57mm)

1914E



1005E 1/2" (13mm) 5/8" (16mm) Stamped



90E (Vertical) 1" x 1.1/4" (25mm x 32mm)



1819E 1.1/2" (38mm)

1912E

2.1/2" x 1.3/8"

(64mm x 35mm)

4168E

1.1/4" x 3/4"

(32mm x 19mm)

90E (Round)

1.1/4" (32mm)



3" x 1.5/8" (76mm x 41mm)



1913E 1.5/8" x 2" (41mm x 51mm) 1.3/4" x 2.1/4" (45mm x 57mm)



1617E 1.1/8" x 1.3/4" (28mm x 45mm)



90E (Horizontal) 1.1/4" x 1" (32mm x 25mm)



1910E 1.1/4" x 2.1/2" (32mm x 64mm)



286E 1.1/4" x 1/2"



2927E 1.3/4" x 1.1/2" (45mm x 38mm)

(32mm x 13mm)





19.

Various types of keys and locks in one and two levers.

We also stock cut cupboard and drawer locks in steel finish.



KB 3256 2.5/8" (67mm) Key Blank



KB2 Key Bow



KB5 Key Bow



KB8 Key Bow



Roll Top Desk Lock

Brass face plate 3.5/16" x 5/8" (84mm x 16mm)


Brass spring loaded receiver 2.5/16" x 13/16" (59mm x 21mm)

Polished brass escutcheon. Two keys

Locks



L.490 Brass 1 Lever Straight Cupboard Lock 1.1/2" x 3/4" x 3/8" to pin (38mm x 19mm x 9mm to pin) 2" x 1.1/8" x 9.16" to pin (51mm x 28mm x 14mm to pin) 2.1/2" x 1.1/4" x 5/8" to pin (64mm x 32mm x 16mm to pin) 3" x 1.1/2" x 3/4" to pin (76mm x 38mm x 19mm to pin)



L.575 Brass 1 Lever Till Lock

1.1/4" x 1.1/2" x 1/2" to pin (32mm x 38mm x 13mm to pin) 2" x 1.1/2" x 5/8" to pin (51mm x 38mm x 16mm to pin) 2.1/2" x 1.7/8" x 3/4" to pin (64mm x 48mm x 19mm to pin) 3" x 1.7/8" x 3/4" to pin (76mm x 48mm x 19mm to pin)




L.241 2 Lever Drawer/Till Lock

1.1/2" x 1.1/4" x 1/2" to pin (38mm x 32mm x 13mm to pin) 2" x 1.1/2" x 5/8" to pin (51mm x 38mm x 16mm to pin) 2.1/2" x 1.7/8" x 3/4" to pin (64mm x 48mm x 19mm to pin) 3" x 1.7/8" x 3/4" to pin (76mm x 48mm x 19mm to pin)




L.570 1 Lever Brass Cut Cupboard Lock 1.1/2" x 1" x 1/2" to pin (38mm x 25mm x 13mm to pin) 2" x 1.1/8" x 9.16" to pin (51mm x 28mm x 14mm to pin) 2.1/2" x 1.1/4" x 5/8" to pin (64mm x 32mm x 16mm to pin) 3" x 1.1/2" x 3/4" to pin (76mm x 38mm x 19mm to pin) *Right or left to be specified (left hand illustrated)*



L.572 1 Lever Brass Box Lock 1.1/2" x 1" x 5/8" to pin (38mm x 25mm x 16mm to pin) 2" x 1.1/4" x 3/4" to pin (51mm x 32mm x 19mm to pin) 2.1/2" x 1.3/8" x 7/8" to pin (64mm x 35mm x 22mm to pin) 3" x 1.1/2" x 7/8" to pin (76mm x 38mm x 22mm to pin)




L.243 2 Lever Cut Cupboard Lock 1.1/2" x 1" x 1/2" to pin (38mm x 25mm x 13mm to pin) 2" x 1.1/4" x 1/2" to pin (51mm x 32mm x 13mm to pin) 2.1/2" x 1.1/2" x 5/8" to pin (64mm x 38mm x 16mm to pin) 3" x 1.5/8" x 3/4" to pin (76mm x 41mm x 19mm to pin)



L.245 2 Lever Brass Box Lock 1.1/2" x 1.1/8" x 5/8" to pin (38mm x 28mm x 16mm to pin) 2" x 1.1/4" x 3/4" to pin (51mm x 32mm x 19mm to pin) 2.1/2" x 1.1/2" x 7/8" to pin (64mm x 38mm x 22mm to pin) 3" x 1.5/8" x 1" to pin (76mm x 41mm x 25mm to pin)



L.492 2 Lever Straight Cupboard Lock 1.1/2" x 7/8" x 1/2" to pin (38mm x 22mm x 13mm to pin) 2" x 1.1/8" x 5/8" to pin (51mm x 28mm x 16mm to pin) 2.1/2" x 1.1/2" x 3/4" to pin (64mm x 38mm x 19mm to pin) 3" x 1.1/2" x 7/8" to pin (76mm x 38mm x 22mm to pin)



L.878 Brass Wardrobe Lock 3.1/2" x 1.3/4" x 7/8" to pin (89mm x 45mm x 22mm to pin *Right and left hand to be specified (left hand illustrated)*



L.124 Steel Drawer/Till Lock 2.3/4" x 2.1/4" x 1" to pin (70mm x 57mm x 25mm to pin)



L.748 Steel Straight Cupboard Lock 2" x 1.1/4" x 5/8" to pin (51mm x 32mm x 16mm to pin) 2.1/2" x 1.1/4" x 5/8" to pin (64mm x 32mm x 16mm to pin) 3" x 1.5/8" x 3/4" to pin (76mm x 41mm x 19mm to pin)



L.903 Steel Straight Cupboard Lock 3" x 2.1/4" x 1.1/8" to pin (76mm x 57mm x 28mm to pin) 3.1/2" x 2.1/4" x 1.1/8" to pin (89mm x 57mm x 28mm to pin) 4" x 2.1/4" x 1.1/8" to pin (102mm x 57mm x 28mm to pin)



Dressing table using our fittings R.8026 ring handle, F.2360 finials.



Side table using our fittings R.4350 ring handle.



Side table drawers using our fittings W.1540 engraved plate handle, 1624.E escutcheon.



Wine rack using out fittings S.1685 cabinet handle.



Bureau using our fittings S.2920 cabinet handle, K.2105 knob, 1612.E escutcheon, C.929 castor.



Widescreen television chest using our fittings P.1548 pierced plate handle.



Widescreen television cabinet using our fittings Q.1534 plate handle, H.2527 hinges, 1586.E escutcheon.

Expertly made and tested for strength for all modern requirements.

Most of these styles date from the 18th century. The squat type (C.1342 and C.938) were popular in the Regency period.

Brass wheels were used until the Victorians introduced white porcelain wheels.

The Edwardians favoured the brown wheels which are much used today.

For use on heavy upholstered furniture and large ornate dining tables.



C.929 Square Socket 3/4" (19mm) 7/8" (22mm) 1" (25mm) 1.1/8" (28mm) 1.1/4" (32mm) 1.3/8" (35mm) 1.1/2" (38mm) Size of aperture



C.907 Round Socket Brass Wheel 3/4" (19mm) 7/8" (22mm) 1" (25mm) 1.1/8" (28mm) 1.1/4" (32mm) 1.3/8" (35mm) 1.1/2" (38mm) 1.3/4" (45mm) 2" (51mm) Sizes are internal diameter across top



C.907 Round Socket (Brown) China Wheel 1" (25mm) 1.1/8" (28mm) 1.1/4" (32mm) 1.3/8" (35mm) 1.1/2" (38mm) Sizes are internal diameter across top



C.907 Round Socket (White) China Wheel 1" (25mm) 1.1/8" (28mm) 1.1/4" (32mm) 1.3/8" (35mm) 1.1/2" (38mm) Sizes are internal diameter across top



C.1033 Screw Plate Brass Wheel 3/4" (19mm) 1" (25mm) 1.1/8" (28mm)1.1/4" (32mm) 1.3/8" (35mm) 1.1/2" (38mm) Diameter of plate & wheel



C.1033 Screw Plate (Brown) China Wheel 3/4" (19mm) 7/8" (22mm) 1" (25mm) 1.1/8" (28mm) 1.1/4" (32mm) 1.3/8" (35mm) 1.1/2" (38mm) Diameter of plate & wheel



C.1033 Screw Plate (White) China Wheel 3/4" (19mm) 7/8" (22mm) 1" (25mm) 1.1/8" (28mm) 1.1/4" (32mm) 1.3/8" (35mm) 1.1/2" (38mm) Diameter of plate & wheel

Castors



C.1033 Gripneck Brass (Brown/White) China Wheel 1" (25mm) 1.1/8" (28mm) 1.1/4" (32mm) 1.3/8" (35mm) 1.1/2" (38mm) Diameter of wheel





C.1324 Square Toe 3/4" (19mm) 1" (25mm) 1.1/8" (28mm) 1.1/4" (32mm) 1.3/8" (35mm) 1.1/2" (38mm) 1.3/4" (45mm) 2" (51mm) Size of aperture

C.1326 Round Toe

1.1/8" x 1" (28mm x 25mm)

Size of aperture



C.1342 Brass Squat Type 3/4" (19mm) 7/8" (22mm) 1" (25mm) 1.1/8" (28mm) Diameter of plate



C.938 Square Socket Squat Type 3/4" (19mm) 7/8" (22mm) 1" (25mm) 1.1/8" (28mm) Sizes are internal across top



C.1321 Claw Foot 3/4" (19mm) 1" (25mm) 1.1/4" (32mm) 1.3/8" (35mm) 1.1/2" (38mm) 1.3/4" (45mm) 2" (51mm) Size of aperture



C.1327 Reeded Toe 1.1/4" x 1.1/2" (32mm x 38mm) Size of aperture



C.1084 Rubber Trolley Wheel 1.1/4" (32mm) plate 2.1/2" (64mm) wheel Woodscrew or gripneck



CS.2430 Claw Shoe 7/8" (22mm) 1.1/4" (32mm) 1.1/2" (38mm) - with dome *Size of aperture*



3/4" (19mm) 1" (25mm) 1.1/8" (28mm) 1.1/4" (32mm) 1.3/8" (35mm) 1.1/2" (38mm) For use with Screw Plate Castors



Mahogany bow chest R.4350 ring handle, 1612E escutcheon.



Sheraton-style chest of drawers S.1685 cabinet handle, 1612E escutcheon.



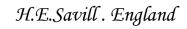
Desk chair C.1326 round toe castor.



Drum table C.1324 square toe castor, 1612E escutcheon, R.1672 ring handle.



18th century style bureau cabinet L.243 lock, 828S ball & spire, K.2105 knob, 1620E escutcheon, Q.2924 plate handle, H.202 butt hinge.





Chippendale bookcase S.1693 cabinet handle, H.889 hinge A range of traditional surface mounted cabinet hinges: the classic H hinge, the ornate Snake hinge and the fancy Butterfly hinge.

We also supply the card table hinge that opens to 180 degrees and the secretaire hinge that opens to 90 degrees.

The H hinge is ideal for cabinets and for kitchen cupboards.



H.2527 H - Hinge 2" (51mm) 2.1/2" (64mm) 3" (76mm) 3.1/2" (89mm) 4" (102mm) 5" (127mm)



SH.2248 Secretaire 3" (76mm) (Closed)



CT.2228 Card Table 2.1/2" (64mm) 3" (76mm) (Closed)



H.2441 Snake 2.1/2" (64mm) 3" (76mm) 3.1/2" (89mm) 4" (102mm)



H.930 Butterfly 3" (76mm)



H.301 Table - Odd Sided 1.1/4" x 1.1/4" x 7/8" (32mm x 32mm x 22mm) 1.1/2" x 1.11/16" x 1.3/16" (38mm x 43mm x 30mm)



H.1030 Back Flap 1.1/4" x 1.7/8" (32mm x 48mm) 1.1/2" x 2.3/8" (38mm x 60mm) 2" x 3" (51mm x 76mm)



H.889 Finial 2" x 1.1/8" (51mm x 28mm) 2.1/2" x 1.3/8" (64mm x 35mm) 3" x 1.5/8" (76mm x 41mm)



H.9088 Strap 2.1/2" (64mm) 3" (76mm) 4" (102mm)



H.8249 Card Table 3" (76mm)



H.202 Brass Butt 1.1/2" x 7/8" (38mm x 22mm) 2" x 1.1/8" (51mm x 28mm) 2.1/2" x 1.3/8" (64mm x 35mm) 3" x 1.5/8" (76mm x 41mm)



H.289 Butler's Tray 1.1/4" x 2.1/2" (32mm x 64mm) 1.1/2" x 2.1/2" (38mm x 64mm)



H.220 Centre 7/16 x 2" (11mm x 51mm) 1/2" x 2.1/2" (13mm x 64mm)

The Napoleonic wars created a style known as Military or Campaign furniture.

Designed to make maximum use of storage in the hold of a ship, it is block-like in shape and in separate moveable sections. The handles were mostly flush fitting and the corners protected with brass covers.

Still used today in boat building, these items have other modern applications such as to furnish picnic boxes for sporting and social events (e.g. racing, shooting parties etc.)



FH.1861 Flush Handle 3.1/2" (89mm) 4.1/2" (115mm)



2927E Escutcheon 1.3/4" x 1.1/2" (45mm x 38mm)

CFR.2121 Circular Flush Ring

1.1/2" (38mm) 1.3/4" (45mm)

2" (51mm)



FH.1752 Flush Handle 2.1/2" (64mm) 3" (76mm) 3.1/2" (89mm) 4" (102mm)



FR.2122 Flush Ring 1.1/2" x 1.1/4" (88mm x 32mm) 2" x 1.1/2" (51mm x 38mm) 2.1/4" x 1.3/4" (57mm x 45mm) 2.1/2" x 2" (64mm x 51mm)



LH.2436 Plate Lifting Handle 4" (102mm) 4.1/2" (115mm) 5" (127mm) 5.1/2" (140mm) 6.1/2" (166mm)



LH.1797 Standard Pattern Lifting Handle 2.1/2" (64mm) 3" (76mm 3.1/2" (89mm) 4" (102mm) 4.1/2" (115mm)



.



CC.2627 Chest Corner 2" x 5/8" (51mm x 16mm) 2" x 3/4" (51mm x 19mm) 2.1/2" x 3/4" (64mm x 19mm)

AS.2628 Angle Strap 2" x 5/8" (51mm x 16mm) 2" x 3/4" (51mm x 19mm) 2.1/2" x 3/4" (64mm x 19mm)



LH.2079 Heavy Pattern Lifting Handle 3" (76mm 3.1/2" (89mm) 4" (102mm) 4.1/2" (115mm) 5" (127mm)



NP.2860 Name Plate 2.1/4" x 3.1/2" (82mm x 89mm)



SH2024 Sash Handle 4" (102mm) 5" (127mm)



2217 Cabin Hook 3" (76mm) 4" (102mm) 6" (152mm)



"Ultimate Event Companion"



Portable drinks cabinet for social and sporting events

AS.2628 angle strap, CC.2627 chest corner, LH.2079 lifting handle, 1749S joint stay P.31. L.572 lock p.21. NP.2860 name plate, 1612E escutcheon p.18.

Table Fittings and Catches

Slides, forks, screws and catches for flip-top and loose leaf extendable tables.

Some of the catches are also for kitchen and other cupboard doors.

Table Winding Handle To fit 3/8" (9mm) 1/2" (13mm) 5/8" (16mm) square bolt. Wooden handle



RTC.2006 Round Table Catch 2" (51mm) 2.1/4" (57mm) 2.1/2" (64mm) Sanded



TS.4062 Dovetail Slide 3.1/4" (82mm)



TF.1756 Table Fork 2.1/2" x 64mm) 3" x (76mm) 3.1.2" (89mm) 4" (102mm) *Measured outside prongs*

Table Fittings and Catches



SC.0907 Secretaire Catch 1.3/4" x 1" (45mm x 25mm) 2" x 1.1/4" (51mm x 32mm) 2.5/8" x 1.3/8" (67mm x 35mm)



0902 Round Button Catch 1.3/8" (35mm) 1.5/8" (41mm)



TC.1850 Banjo Catch 2.1/4" (57mm) 3" (76mm)



DTC.2006 Double Table Catch 6" x 2.1/2" (152mm x 64mm)



DTC.2638 Double Banjo Catch 8.1/4" (210mm)



0818 Casement Catch 3/4" (19mm) 1" (25mm) 1.1/4" (32mm) 1.1/2" (38mm)



0899 Cupboard Catch 2.1/8" x 1.1/2" (54mm x 38mm)



1107 Single Ball Catch 1/4" (6mm) 5/16" (8mm) 3/8" (9mm) 1/2" (13mm)

DBC.6281 Double Ball Catch 1.11/16" (43mm) 1.15/16" (49mm)



TS.1170 Table Screw 2.1/2" (64mm) 3" (76mm) 3.1/2" (89mm) 4" (102mm)

Available in three thread diameters. 1/4" (6mm) 5/16" (8mm) 3/8" (9mm)

Drawer Pulls

Available in antique and polished brass for traditional dressers and chests and in nickels chromes for modern kitchens and bathrooms.

Face-fixing screws included.

0



DP.2174 Victorian Pull 3.3/4" x 1.5/8" (95mm x 41mm)



DP2942 Shell Design Pull 4" x 1.7/8" (102mm x 48mm)



DP.3097 Victorian Pull 3.7/8" (98mm)

DD 1700 Victorian Dull

DP.1700 Victorian Pull 3.7/8" (98mm)




DP.3049 Edwardian Pull 3.7/8" (98mm)

Card Frames

Available in polished brass, polished chrome and satin nickel.



DP.2187 4" x 3" (102mm x 76mm)



CF.2054 3.3/4" x 1.3/4" (95mm x 45mm)



CF.1845 2.1/2" (64mm)

Stays



Bolts

Handmade with precision and an attention to detail (as regards the riveting, the springs used, the finish and the action of the bolt) that make these items a superior product - solid, reliable and long lasting.



B.7302 Flush Bolt (Pol) 3" x 1/2" (76mm x 13mm) 4" x 1/2" (102mm x 13mm) 6" x 3/4" (152mm x 19mm)



B.721 Slide Bolt (Pol) 2" (51mm) 2.1/2" (64mm) 3" (76mm)



B.1744 Flush Type (Ant and Pol) 3.1/4" x 1" (82mm x 25mm) 3.1/2" x 1" (89mm x 25mm)



B.1791 Necked Bolt (Ant) 2.1/2" (64mm) 3" (76mm)



828S Spire 1.5/8" (41mm) dia. x 4.1/4" (108mm) high 2" (51mm) dia. x 4.1/2" (115mm) high

A selection of ornaments for the restoration of grandfather clocks.



832 Corinthian Capitol 7/8"dia. of hole 1.1/2" high 22mm dia. of hole x 38mm high



828E Eagle 1.5/8" (41mm) dia. x 4" (102mm) high 2" (51mm) dia. x 4.1/4" (108mm) high



3282 3.1/4" x 3.3/4" high (82mm x 95mm high)



3283 3.1/4" x 3.3/4" high (82mm x 95mm high)



3275 5.1/2" x 5.1/2" (140mm x 140mm)





HP.1743 Hood Paterae 1.1/4" (32mm) 1.1/2" (38m) 2" (51mm)



3280 2.1/4" x 2.1/4" (57mm x 57mm)



H.1300 Clock Hinge 1.1/4" x 13/16" x 9/16" (32mm x 21mm x 14mm)



898 Pillar Base 1" (25mm) dia. of hole 1.1/2" (38mm) across the base

Victorian & Edwardian Handles

A more ornate style displaying Art Nouveau and Deco influences.

Used to re-vamp plain Edwardian and Victorian chests and on pine furniture.

Some matching pedestal handles shown on page16.



3048 2.1/8" (54mm)



3028 2.3/4" (70mm) *Face Fixing*



2867 3.1/2" (89mm) *Face Fixing*



3027 3.1/2" (89mm) *Face Fixing*



3043 3.3/4" (95mm)



3040 4.5/8" (117mm)



2870 2.3/8" (60mm)

3029

2.1/2" (64mm) 3.1/2" (89mm)

3042

4.18"(105mm)

3031

2.5/8" (67mm) 3.1/2" (89mm)

3046

3.5/8" (92mm)

3030

4" (102mm)



3047 4.3/8" (111mm)



3026 3.5/8" (92mm) 4.1/2" (115mm)



3044 4.1/8" (105mm)



3045 4.1/2" (115mm)



3041 5" (127mm)



3099 2.1/2" (64mm) 3.1/2" (89mm)



3038 4" (102mm)

H.E.Savill . England

3037

4.1/2" (115mm)



Q.3581 3" (76mm) 3.1/2" (89mm) 4" (102mm)

A range of fittings in the special old English brass finish.

Spectacular on oak furniture.

Looks great on other woods too.



Q.3583 2.3/4" (70mm) 3.3/8" (86mm) 4" (102mm)



R.3601 3" (76mm)



O.3543 4" (102mm)





O.3542 2.3/4" (70mm) 3.1/4" (82mm) 3.1/2" (89mm)

R.3603

3.3/8" (86mm)



O.3541 2.1/2" (64mm) 3" (76mm)



R.3602 3" (76mm) 3.1/2" (89mm)



3561P

3.7/8" (98mm)





R.3622 1.1/2" (38mm) 2" (51mm)



R.3621 1.1/2" (38mm) 2" (51mm)







R.3623





3562P 3.1/2" (89mm)



D.3522





2" (51mm)





3564P

3.3/4" (95mm)

S.3502 2.1/2" (64mm) 3" (76mm 3.1/2" (89mm)

D.3522

2" (51mm)

S.3501 2.1/2" (64mm) 3" (76mm) 3.1/2" (89mm)

The Georgian Suite

A classic range of Georgian door and window fittings available in polished brass. Other finishes are also available.



G.200 Broad Knocker 8" (203mm)



G.210 Slim Knocker 6.3/4" (171mm)



G.020 Lever Lock 6" x 2" (152mm x 51mm) With or without keyhole



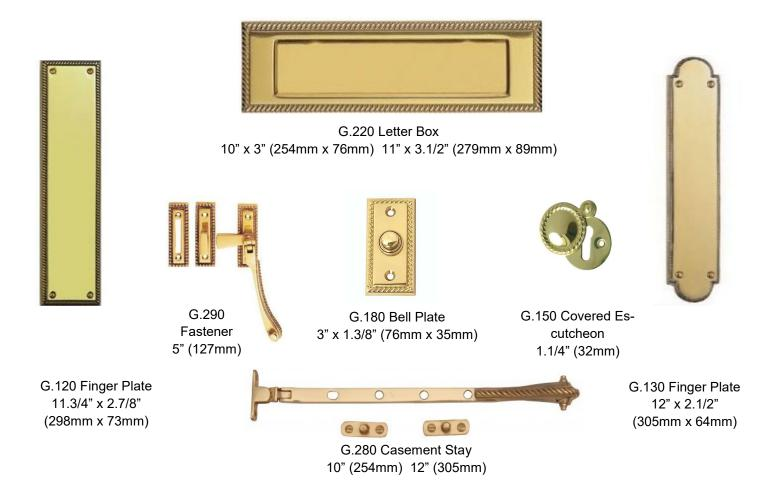
G.080 Mortice Knob 2.1/4" (57mm)



G.040 Lever Lock 4.1/2" x 2" (115mm x 51mm) *With or without keyhole*



K.057 No.10 Lion Door Knocker 4.3/4" x 9" (121mm x 229mm)



H.E.Savill . England

Door Fittings

A selection of door fittings in polished chrome. Also available in polished brass.



8056 Plain Ball Latch 1.3/4" (45mm) 2.1/4"" (57mm)



7487 Oval Mortice Latch 2.3/8" (60mm)



8057 Reed Ball Latch 1.3/4" (45mm) 2.1/4" (57mm)



8052 Bun Mortice Latch 2" (51mm) 2.1/4" (57mm) 2.1/2" (64mm)



7009 Door Knocker 7.3/4" (198mm) x 2.1/2" (64mm)



7580 Internal Letter Flap Cover 12" (305mm) x 3.1/4" (83mm)



2398 Ribbed Covered Escutcheon 1.1/4" (32mm)



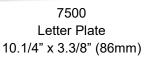
4008 Door Chain 5" (127mm) x 1.1/4" (32mm)



2395 Round Covered Escutcheon 1.1/4" (32mm)



7599 Door Numerals 3.5/16" x 2.1/8" (84mm x 54mm) *0-9 available*





2397 Ribbed Covered Escutcheon 1.1/4" (32mm) x 3/4" (19mm)

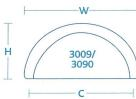


2167 Octagonal Mortice Latch Knob 2.1/2" (64mm) Backplate 2.1/2" (64mm)

H.E.Savill . England

Classics in Chrome








| Pull rear fixing Code | Width (W) | Centres (C) | Height (H) | Projection (P) |
|----------------------------|------------|----------------|----------------|----------------|
| 3089/A | 56mm | 38mm | 32mm | 18mm |
| 3090/A | 92mm | 76mm | 40mm | 21mm |
| | | | | |
| Pull with screw holes Code | Width (W) | Height (H) | Projection (P) | |
| 3097 | 98mm | 49mm | 20mm | |
| | | | | |
| Kitchen Catch | Height (H) | Projection (P) | Width (W) | |
| O899 | 57mm | 49mm | 20mm | |
| | | | | |
| Kitchen Turn | Height (H) | Projection (P) | Width (W) | |
| 0818A | 59mm | 35mm | 45mm | |

| | Code | Diameter (D) | Projection (P) | Base (B) |
|-------------|--------|--------------|----------------|----------|
|) (P | 4063/B | 25mm | 25mm | 30mm |
| | 4063/C | 32mm | 32mm | 32mm |
| | 4063/D | 38mm | 38mm | 38mm |
| ⊢D | | | | |
| \square | Code | Diameter (D) | Projection (P) | Base (B) |
| P | 2324/B | 25mm | 37mm | 27mm |
| \sum | 2324/C | 32mm | 44mm | 32mm |
| | 2324/D | 38mm | 55mm | 38mm |
| | | | | |
| ⊢_ D | Code | Diameter (D) | Projection (P) | Base (B) |
| \bigcirc | 3004/H | 25mm | 26mm | 27mm |
| P | 3004/I | 32mm | 33mm | 32mm |
| | 3004/J | 38mm | 37mm | 38mm |





Length

153mr

228mr

337mr



| с— | | |
|-------|---------------|----------------|
| ו (L) | Centres (C) | Projection (P) |
| | 120 | 20 |
| nm | 128mm | 30mm |
| ım | 203mm | 33mm |
| ım | 305mm | 42mm |

H.E.Savill . England

Pull Code

BRM/128

BRM/203

BRM/305

Classics in Chrome

| | H | 0 | | |
|---|--------------------------|-----------------------------------------------------------------------------------------------------|-------------------------|----------------------------------------------------------------------------------------------------------------------------------------|
| | Pull with screw holes Co | le Width (W) | Height (H) | Projection (P) |
| | | | | |
| 3 | 2942 | 102mm | 48mm | 25mm |
| | H | | | |
| | Pull rear fixing Code | Width (W) | Centres (C) | Height (H) |
| | 3091 | 92mm | 76mm | 36mm |
| | | | | |
| | Knob | Code Wid | ith (W) Projec | tion (P) Base (B) |
| | P (()) 310 | D/B 2 | 5mm 20 | mm 12mm |
| | + B - 310 | 0/c 3. | 2mm 27 | mm 15mm |
| | 310 | D/D 3 | 8mm 35 | mm 15mm |
| | | | | |
| | | P Pull Code Rot/96 Rot/224 Rot/288 Knob Code Rot/25 Rot/32 Rot/38 Rot/50 | 160mm 288mm 352mm | Centres (C) Projection (P) 96mm 33mm 224mm 33mm 288mm 33mm rojection (P) Base (B) 24mm 15mm 27mm 15mm 30mm 20mm |

For traditional and country-style kitchens in polished brass and in nickels and chromes for modern kitchens.





H.2527 H - Hinge 2" (51mm) 2.1/2" (64mm)

3" (76mm) 3.1/2" (89mm)

4" (102mm) 5" (127mm)

K.2325 (Oval)

1.1/4" (32mm)

1.1/2" (38mm)



DP.3097 3.7/8" (98mm)



K.2926 (Hollow) 1/2" (13mm) 3/4" (19mm) 1" (25mm) 1.1/4" (32mm) 1.1/2" (38mm)



S.1685 2" (51mm) 2.1/4" (57mm) 2.1/2" (64mm) 2.3/4"(70mm) 3" (76mm) 3.1/4" (82mm) 3.1/2"(89m) 3.3/4" (95mm) 4"(102mm)



DP.1700 3.7/8" (98mm)



DP2942 4" x 1.7/8" (102mm x 48mm)



DP.2174 3.3/4" x 1.5/8" (95mm x 41mm)



K.3004 (Solid) 3/4" (19mm) 1" (25mm) 1.1/4" (32mm) 1.1/2" (38mm)



D.2606 1.1/4" (32mm) 1.1/2" (38mm) 2.1/4" (57mm) 2.1/2" (64mm) Available in bolt and nut or face fixing (F.F. illustrated)

H.E.Savill . England

Supplementary Brasses



F.2360 1.1/2" (38mm) 1.3/4" (45mm) 1.3/8" (35mm) 2" (51mm) 2.1/4" (57mm) 2.1/2" (64mm)



F.1948 1.3/8" (35mm)



2994 Ball Feet 5/8" (16mm) 3/4" (19mm) 1" (25mm)



F.2902

117 Mirror Movement





BP.4001 Bed Bolt Cover 1.3/4" (45mm)







2813 Bookcase Stud 1/4" (6mm) 5/16" (8mm) 3/8" (9mm)



1.3/4" (45mm)



0810 Hat & Coat Hook 5" (127mm)

V.4237 Hat and Coat Hook 4.1/2" (115mm)



TP.01 Dowell and Socket 5/16" (8mm)

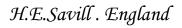


BP.2906 Bed Bolt Cover 1.3/4" (45mm)

BP.2025 Bed Bolt Cover







Furniture Brasses A Short History of English Furniture Fittings



This well illustrated guide depicts the different types of brass fittings used in English furniture design through the ages. It also describes the historical events and changing lifestyles that have produced the classic styles and patterns that have endured to this day.

Spanning nearly four hundred years, from the early 1600s to the 1950s, this fascinating story covers the following periods: Jacobean, Restoration, William & Mary, Queen Anne, Sheraton, Chippendale, Rococo, Adam, Neo-classical, Georgian, Regency, Victorian, Edwardian, Arts & Crafts, Art Nouveau, Art Deco and finally Utility `war` furniture (no brass on the latter).

A useful reference for restorers and antique reproduction manufacturers as well as architects, interior designers and even new furniture designers. Written in a simple non technical style, this informative book can also be enjoyed by the general reader.

48-page illustrated full colour hardback book £12.50 now £6.50

| Monarch | Period | Style | Designers |
|----------------------------|----------------|---------------|---------------------------------------|
| Elizabeth I (1558-1603) | Elizabethan | Early English | Andrea Palladio (1508-1580) |
| James I (1603-1625) | Jacobean | Oak | Inigo Jones (1573-1652) |
| Charles I (1625-1649) | Carolean | Baroque | Christopher Wren (1653-1783) |
| Commonwealth (1649-1660) | Cromwellian | Baroque | Thomas Tompion (1639-1713) |
| Charles II (1660-1685) | Restoration | Baroque | Andre Charles Boulle (1642-1732) |
| James II (1685-1689) | Restoration | Baroque | Grinling Gibbons (1648- 1741) |
| William & Mary (1689-1694) | William & Mary | Rococo | Gerrit Jensen (1680-1715) |
| William III (1694-1702) | William & Mary | Rococo | William Kent (1685-1748) |
| Anne (1702-1714) | Queen Anne | Rococo | Gillows (1704-1772) |
| George I (1714-1727) | Early Georgian | Rococo | Henry Holland (1713-1800) |
| George II (1727-1760) | Early Georgian | Neo-Classical | Thomas Chippendale (1714-1779) |
| George III (1760-1800) | Late Georgian | Neo-Classical | George Hepplewhite (1727-1779) |
| George III (1800-1820) | Regency | Regency | Robert Adam (1728-1792) |
| George IV (1820-1830) | Regency | Regency | Angelica Kauffman (1741-1807) |
| William IV (1830-1837) | William IV | Regency | Thomas Sheraton (1751-1806) |
| Victorian (1837-1901) | Victorian | Eclectic | Thomas Shearer (Ca. 1780) |
| | | Arts & Crafts | George Smith (1800-1830) |
| Edward VII (1901-1910) | Edwardian | Art Nouveau | William Morris (1834-1876) |
| | | | AWN Pugin (1812-1852) |
| | | | Charles Rennie Mackintosh (1868-1928) |

The Georgian Period (1714 - 1800) is generally acknowledged to be the "Golden Age" of English cabinet making. It witnessed the flowering of a mature English furniture style based on the classical proportions of Ancient Greece and Italy, while successfully incorporating other mainly European influences.

The "Big Three" designers of the 18th century, Chippendale, Hepplewhite and Sheraton, owed much to the influence of the architect and designer, Robert Adam (1760 - 1795), who, having studied ancient architecture in Italy, designed furniture with classical details to complement his classically designed architecture.

Thomas Chippendale (1750 - 1790) published "The Gentleman's and Cabinetmaker's Director" in 1754. Chippendale style can be classified into three types: French, Chinese and Gothic.

George Hepplewhite (1765 - 1800) designs were published posthumously in "The Cabinet Maker and Upholsterer's Guide" in 1788. The Hepplewhite style is neo-classical, characterised by a delicate appearance and use of contrasting veneers and inlay.

Thomas Sheraton (1780 - 1820) published "The Cabinet Maker's and Upholsterer's Drawing Book" in 1791. His style is neo-classical, characterised by delicate straight lines, light construction, contrasting veneers and neo-classical motifs and ornamentation.

Why Brass

An alloy consisting of copper and zinc, brass is of outstanding adaptability and usefulness. No metal or alloy lends itself to such a variety of finishing processes or can be made to simulate so may other metals.

Colours

Brasses lend themselves to a variety of chemical and heat colour finishes which are different from the natural colours of the alloy. The normal colour of brass can be varied by alteration of its composition and can be further changed by using lacquers of different colours, by treatment with certain chemicals such as sulphide and by heat treatment which gives different tints according to the temperature. Brass offers a remarkable series of colours, of which the most notable are those with 80% copper since they simulate gold and range from a pure copper colour through yellow to white.

Our Finishes (Illustrated opposite)

Our standard finishes are antique and polished brass. We can also supply many other colours and finishes to achieve exactly the look you seek: polished chrome, polished nickel, old English brass, gold plate, black gold, silver plate or antique silver, black chrome, dull nickel, light antique, dark antique, matt antique, matt brass and sanded brass. The choice is endless

A practical choice

In addition to its aesthetic appeal, brass has other hidden virtues. The surface is anti-microbial and has an inherent ability to kill a wide range of harmful microbes, often within two hours or less. These properties have been demonstrated by an extensive body of research, which also suggests that if touch surfaces are made of brass, the reduced transmission of disease-causing organisms can reduce patient infections especially in hospital intensive care units. For all touch surfaces, therefore, such as door knobs, finger plates and taps, brass is a safe option and the best choice for use in hospitals, schools, commercial and domestic kitchens, indeed any place where the need for good hygiene and cleanliness are paramount considerations.



Brass working : A Brief History

As skilled craftsmen have migrated from the East bringing ancient skills and craftsmanship, brass working has had a significant economic, political and artistic impact on Western civilisation.

Bizantium, from the time Constantine made it the seat of empire, in the early part of the 4th century, was for 1,000 years renowned for its metalwork. Its position as a trade centre between East and West attracted the artistic skill of craftsmen from Syria, Egypt, Persia, Asia Minor and the north shores of the Black Sea. Some Italian churches still retain the doors cast in Constantinople in the late days of the Eastern empire. The craftsmen, later forced to leave Bizantium, passed to Germany, France and Italy and thence to England, bringing a revival of ancient classical forms, which endure to this day.

From the Middle Ages, the industry in brass has been important for artistic purposes, originally centred in Belgium, France, Holland and Germany. From the 12th century onwards magnificent works were executed for churches and cathedrals and later in the 18th century objects for domestic use were created. As a result, the doors of many major Western churches, fashioned in brass, are of classical design. A prominent feature of such doors is finely modelled lion heads with manes and rings hanging from their jaws. These were to be found in Germany, France and Scandinavia as well as England. The oldest extant Is probably the sanctuary knocker in brass on the door of Durham Cathedral. Such brasses handed down through the ages have come to stand for stability. Many brass antique and period reproduction handles replicate these historic lion head patterns and with other classical motifs, link traditional English furniture with ancient cultures and civilisations.

Centres of artistic creativity shift from one place to another owing to wars, conquests and migrations - why bronze was preferred in Italy, iron in Spain and Germany and brass in Belgium and Holland from where it travelled north to England, cannot be satisfactorily explained - it is certain, however, that through turbulent times and changing lifestyles, the aesthetic and practical values of brass have assured its lasting popularity for many varied uses and should continue to do so for centuries to come.



Antique Brass (Ant)



Special Old Colour (Soc)



Satin Brass (Sat)



Satin Nickel Plate (Snp)



Polished Nickel Plate (Pnp)



Polished Brass (Pol)



Old English Brass (Oeb)



Antique Silver Plate (Asp)



Satin Chrome Plate (Scp)



Polished Chrome Plate (Pcp)

| Antique | Up to the 19th century this meant classical, of ancient Greece or Rome. Now more usually furniture made before 1830. |
|------------------|-------------------------------------------------------------------------------------------------------------------------------------------------------------------------------------------|
| Art Nouveau | Stiff vertical furniture style at the turn of the 19 th century. |
| Baroque | Whimsical or grotesque style developed in the 17 th century from Renaissance forms. |
| Brass | An alloy of copper and zinc. The surface of brass has antimicrobial properties. |
| Cabinet making | Craft of skilled joinery using veneers. |
| Carpentry | Making of wooden structures by nailing timbers together. |
| Casting | A manufacturing process by which liquid metal is poured into a mould and allowed to solidify. |
| Escutcheon | A flat piece of metal for protection or ornamentation around a keyhole. |
| Finial | Knob ornament finishing off post such as chair upright. |
| French Polishing | A wood finishing technique that results in a very high gloss surface and a deep colour. |
| Hood Patera | Decorative element used on clocks with swan neck pediments. |
| Japanning | European imitation of oriental glossy lacquer finish achieved by gum-lac dissolved in spirits. |
| Joinery | Work that has joints – dovetails, mortise and tenon. |
| Lacquer | A liquid made of synthetic substances that dries to form a hard protective coat for wood. |
| Marquetry | Inlaying of patterns made by various woods, etc. into veneers. |
| Mortise | Hole cut in timber to make joint with another having shaped piece, or tenon, to fit hole. |
| Ogee | Shape of support (or moulding): concave below and convex above. |
| Patera | Classical round or oval disc stuck on or carved. |
| Patina | Colour and feel that wood takes on as a result of age, wear and polishing. |
| Pediment | Ornamental structure surmounting cornice of cabinets, bookcases etc. |
| Rococo | Asymmetrical, florid decoration based on rocks and shells prevalent in Europe 1730 -1780. |
| Stamping | An impression of a design is taken to make a top die. A thin piece of brass is placed over the bottom die, they are forced together to form the plate. The excess metal is then cut away. |
| Turning | Working wood by applying cutting tools to it as it rotates on a lathe. |
| Veneer | Thin sheet of hard timber glued on a solid article to give an elegant finish. |

How to Order

We hope that you have enjoyed our new Catalogue and that H.E. Savill Period Cabinet Fittings will be your first source of supply for all your restoration needs.

Our showcase displays only a fraction of the vast range of fittings we can supply. If you need a product which you cannot find on our website or in this Catalogue, please ask. We shall do our best to source it for you. Our stock is extensive and our access to other suppliers of top quality original patterns, all made in England, is endless.

Our prices are fair and our service is quick and efficient. We aim to despatch your goods by return.

We also provide a Bespoke Service which usually takes 4 to 6 weeks. We shall be glad to discuss your individual requirements.

Do contact us through our website www.hesavill.co.uk or in whatever way is most convenient.

Payment

To be made in pounds sterling by:

Credit/Debit card Bank transfer PayPal (hesavill@hotmail.co.uk)

Cheques made payable to H E Savill



Charities

We contribute 10% of our profits to selected good causes. Here are a some of the charities we support :



HE Savill

Period Cabinet Fittings

www.hesavill.co.uk Email: sales@hesavill.co.uk Tel: +44 (0)1723 373032 Fax:+44 (0)1723 376984

9-12 St Martins Place, Scarborough, North Yorkshire, YO11 2QH, U.K.

H.E.Savill Classic Contemporary

Cabinet Fittings



Simply the Best

CONTENTS

Cabinet Handles and Knobs

Classic

Knurled

Hammered

Bamboo

Cabinet Hinges

Internal Door Levers

Internal Door Knobs

Door Escutcheons

Coat Hooks, Door Stop

Samuel Heath Cabinet Knobs

Samuel Heath Flush Handles

Samuel Heath Window Fittings

Samuel Heath Door Fittings

Armac Martin Cabinet Fittings

Finishes



PVD finish or coating, is short for **Physical Vapour Deposition coating**. It is a high-tech vacuum deposition process where the coating material transfers on a single atom or molecule level, which provides an extremely pure and high-performance coating. Products with this finish come with a 25 year guarantee.

Classic Pull Handle HE905

| (Select entry) | ~ |
|----------------|---|



| 6 | • | E | | ۲ | K th | 57 | 83 | x =1 | - |
|---|---|---|------|---|-------------|----|----|-------------|---|
| - | I | - | bert | 5 | | | | | |

Description

H E Savill Classic Pull Handle HE905. A traditional cabinet pull handle. Solid Brass

Comes in a range of finishes: Black PVD, Polished Chrome, Polished Nickel, Satin Brass, Satin Chrome, Satin Nickel.

Available in sizes (centres): 40mm, 96mm, 203mm to achieve a coherent look across the cabinetry.

DIMENSIONS

Centres 40mm

Length - 64mm

Centres - 40mm

Height - 40mm

Projection - 23mm

Centres 96mm

Length - 108mm

Centres - gômm

Height - 40mm

Projection - 23mm

Centres 203mm

Length - 229mm

Centres - 203mm

Height - 40mm

Projection - 23mm

FINISH OPTIONS

BLACK PVD

POLISHED CHROME

SATIN BRASS PVD SA

```
SATIN CHROME
```



POLISHED NICKEL



Classic Cupboard Knob HE826

| Finish | | |
|-----------|----------------|---|
| i illisti | (Select entry) | ~ |
| Diameter | (Select entry) | • |
| + | Add to Basket | ٦ |



Description

H E Savill HE826 Cupboard Knob on a square backplate, Solid Brass. Achieves the modern country kitchen look. Matches the HE905 cup Pull Handle and other cabinet furniture beautifully.

Comes in a range of finishes: Black PVD, Polished Chrome, Polished Nickel, Satin Brass PVD, Satin Chrome, Satin Nickel.

Available in one size (diameter): 34mm.

DIMENSIONS

Diameter - 34mm

Square Base - 38mm

Projection - 36mm

FINISH OPTIONS

SATIN BRASS PVD

BLACK PVD

POLISHED CHROME

SATIN CHROME

SATIN NICKEL

POLISHED NICKEL



Square Bar HE813

| Finish | (Select entry) | ~ |
|-------------|----------------|---|
| Centre Size | (Select entry) | ~ |
| + | Add to Basket | ſ |



Description

H E Savill Square Bar HE813 on pyramid-shaped pedestal. Solid Brass. A contemporary bar pull. Comes in a range of finishes: Black PVD, Polished Chrome, Satin Brass PVD.

Available in sizes (centres): 128mm, 160mm, 224mm to achieve a coherent look across the cabinetry.

DIMENSIONS

Centres - 128mm

Projection - 30mm

Centres - 160mm

Projection - 30mm

Centres - 224mm

Projection - 30mm

FINISH OPTIONS



POLISHED CHROME

SATIN BRASS PVD

Square Cupboard Knob HE806

| The mon v | T, plus delivery | |
|-----------|------------------|---|
| Finish | (Select entry) | ~ |
| Diameter | (Select entry) | • |
| + | Add to Basket | ٦ |





Description



Projection - 30mm

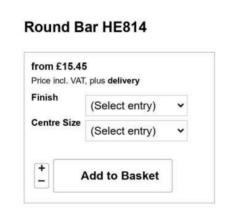
Base - 24mm

FINISH OPTIONS



POLISHED CHROME

SATIN BRASS PVD







Description

H E Savill Round Bar HE814 features a beautiful cylindrical design. Solid Brass. A contemporary bar pull. Comes in a range of finishes: Antique Brass, Dark Bronze, Polished Nickel, Satin Brass, Satin Nickel. Available in sizes (centres): 128mm, 160mm, 192mm to achieve a coherent look across the cabinetry.

DIMENSIONS

Centres 128mm

Centres - 128mm

Overall Length - 164mm

Diameter - 12.5mm

Centres 160mm

Centres -16omm

Overall Length - 196mm

Diameter - 12.5mm

Centres 192mm

Centres - 192mm

Overall Length - 228mm

Diameter - 12.5mm

FINISH OPTIONS



DARK BRONZE SATIN NICKEL

POLISHED NICKEL

Square Bar Pull HE815

| Finish | (Select entry) | ~ |
|-------------|----------------|---|
| Centre Size | (Select entry) | ~ |
| + | Add to Basket | ٦ |





Description

H E Savill Square Bar HE815 features a square-shaped art deco design. Solid Brass. A contemporary bar pull. Comes in a range of finishes: Antique Brass, Dark Bronze, Polished Nickel, Satin Brass, Satin Nickel. Available in sizes (centres): 128mm, 160mm, 192mm to achieve a coherent look across the cabinetry.

DIMENSIONS

Centres 128mm

Centres - 128mm

Overall Length - 164mm

Diameter - 12.5mm

Centres 160mm

Centres -160mm

Overall Length - 196mm

Diameter - 12.5mm

Centres 192mm

Centres - 192mm

Overall Length - 228mm

Diameter - 12.5mm

FINISH OPTIONS



SATIN NICKEL

DARK BRONZE

POLISHED NICKEL

Cupboard Pull HE837

| from £14.88 Price incl. VAT | | |
|--------------------------------|----------------|---|
| Finish | (Select entry) | ~ |
| Centre Size | (Select entry) | ~ |
| + | Add to Basket | |





Description

H E Savill Rectangular Bar HE837 features a beautiful Rectangular design. Solid Brass. A contemporary bar pull. Comes in a range of finishes: Antique Brass, Black, Polished Chrome, Satin Brass.

Available in sizes (centres): 128mm, 160mm, 224mm to achieve a coherent look across the cabinetry.

DIMENSIONS

<u>128mm</u> Centres - 128mm Length - 148mm Projection - 30mm <u>160mm</u> Centres - 160mm Length - 180mm Projection - 30mm <u>224mm</u> Centres - 224mm Length - 244mm Projection - 30mm FINISH OPTIONS ANTIQUE BRASS BLACK POLISHED CHROME SATIN BRASS

Ridged Cabinet Pull HE901

| Finish | (Select entry) | ~ |
|-------------|----------------|---|
| Centre Size | (Select entry) | ~ |
| - | | ſ |





Description

H E Savill Ridged Cabinet Pull HE901 features a simple classic design. Solid Brass. A traditional cabinet pull. Comes in a range of finishes: Antique Brass, Black, Dark Bronze, Polished Chrome, Polished Nickel, Satin Brass, Satin Nickel. Available in one size (overall) Length: 78mm.



Cabinet Cup Pull HE909

| £7.56 Price incl. VAT | , plus delivery | |
|--------------------------|------------------------|---|
| Finish | (Select entry) | ~ |
| Centre Size | (Select entry) | ~ |
| + | Add to Basket | |





Description

H E Savill Cabinet Pull HE909 features a classic simple design. Solid Brass. A traditional cabinet pull. Comes in a range of finishes: Antique Brass, Polished Brass, Satin Brass, Black, Dark Bronze, Polished Chrome, Satin Chrome, Polished Nickel, Satin Nickel. Available in one size (Centres) Length: 57mm.

| DI | IENSIONS | | | |
|-------|------------------|-----------------|-----------------|--|
| Cent | res - 57mm | | | |
| Leng | th - 85mm | | | |
| Proje | ction - 18mm | | | |
| | | | | |
| FIN | ISH OPTIONS | | | |
| | ANTIQUE BRASS | BLACK | DARK BRONZE | |
| • | POLISHED BRASS | POLISHED CHROME | POLISHED NICKEL | |
| | SATIN BRASS | SATIN CHROME | SATIN NICKEL | |
| | | | | |
| | | | | |

Ridged Cabinet Cup Pull HE903

| | , plus delivery | |
|-------------|------------------------|---|
| Finish | (Select entry) | ~ |
| Centre Size | (Select entry) | ۲ |
| + | Add to Basket | ٦ |





Description

H E Savill Ridged Cabinet Pull HE903 features a classic simple design. Solid Brass. A traditional cabinet pull. Comes in a range of finishes: Antique Brass, Black, Dark Bronze, Polished Chrome, Polished Nickel, Satin Brass, Satin Nickel. Available in one size (overall) Length: 92mm. DIMENSIONS Overall Length - 92mm

Centres - 76mm Projection - 23mm FINISH OPTIONS ANTIQUE BRASS BLACK DARK BRONZE POLISHED CHROME OPOLISHED NICKEL SATIN BRASS SATIN NICKEL

Chic Cabinet Pull HE902

| Finish | (Select entry) | ~ |
|-------------|----------------|---|
| Centre Size | (00.000.0 | |
| Centre Size | (Select entry) | ~ |
| (+) | Add to Basket | 1 |





Description

H E Savill Chic Cabinet Cup Pull HE902 is an ultra-modern version of a traditional shape. Solid Brass. A traditional Cabinet Cup Pull. Comes in a range of finishes: Antique Brass, Black, Dark Bronze, Polished Chrome, Polished Nickel, Satin Brass, Satin Nickel. Available in one size (centres): 128mm.

| DIMENSIONS |
|----------------------------------------------|
| Overall Length - 160mm |
| Centres - 128mm |
| Projection - 24mm |
| FINISH OPTIONS |
| ANTIQUE BRASS BLACK DARK BRONZE |
| POLISHED CHROME OPOLISHED NICKEL SATIN BRASS |
| SATIN NICKEL |
| |

Card Flush Handle HE904



| inish | (Select entry) | ~ |
|-------|----------------|---|
| Size | (Select entry) | • |
| Ŧ | | 7 |



Description

H E Savill Card Flush Handle HE904 features a beautiful traditional design. Solid Brass. A traditional card flush handle. Comes in a range of finishes: Antique Bronze, Polished Chrome, Polished Nickel, Unlaquered Brass. Available in one size (length): 82mm.



| Finger |
|------------------------------------------|
| from £2 Price incl Finish Width |
| + |

Finger Pull HE908

| Finish | (Select entry) | ~ |
|--------|----------------|---|
| Width | (Ocioci citay) | |
| width | (Select entry) | ~ |
| + | Add to Basket | 1 |



Description

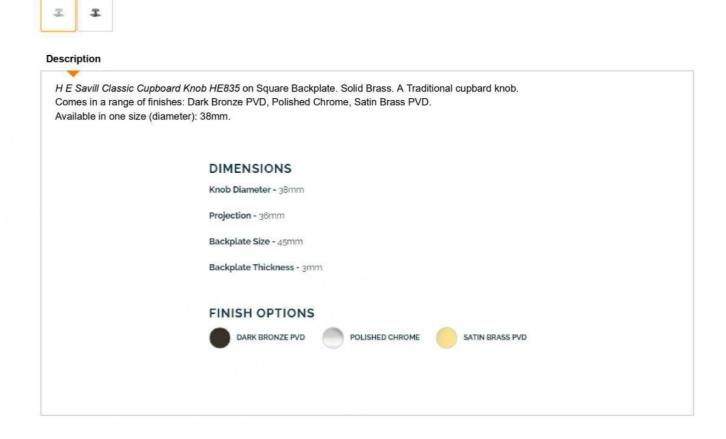
H E Savill Finger Pull HE908 features a simple, practical design. Solid Brass. A contemporary finger pull. Comes in a range of finishes: Black PVD, Polished Nickel, Satin Brass PVD, Satin Nickel. Available in one size (width): 37mm. DIMENSIONS Width - 37mm Projection - 35mm



Classic Cupboard Knob HE835

| Finish | | |
|----------|----------------|---|
| rinish | (Select entry) | ~ |
| Diameter | (Select entry) | • |
| + | Add to Basket | ٦ |





Cupboard Bar Knob HE822

| Finish | (Select entry) | ~ |
|--------|----------------|---|
| Size | (Select entry) | * |
| + | Add to Basket | 1 |





Description

H E Savill Cupboard Bar Knob HE822 eye-catching rounded edge rectangular shield-like shape design. Solid Brass. A contemporary cupboard knob.

Comes in a range of finishes: Antique Bronze, Burnished Brass, Polished Chrome, Polished Nickel, Satin Brass. Available in sizes (diameter): 47mm, 60mm to achieve a coherent look across the cabinetry.

| DIMENSIONS | | | |
|-------------------|-------------|-----------------|--|
| <u>47mm Knob</u> | | | |
| Length - 47mm | | | |
| Projection - 29mm | | | |
| | | | |
| 60mm Knob | | | |
| Length - 6omm | | | |
| Projection - 36mm | | | |
| FINISH OPTIONS | | | |
| ANTIQUE BRONZE | | POLISHED CHROME | |
| - | SATIN BRASS | | |

Round Cupboard Knob HE825

| Finish | Internation representation | |
|----------|----------------------------|---|
| 111311 | (Select entry) | ~ |
| Diameter | (Select entry) | • |
| + | Add to Basket | ٦ |



Description

H E Savill Round Cupboard Knob HE809 on stepped rose features beautiful stepped detailing. Solid Brass. A traditional cupboard knob. Comes in a range of finishes: Antique Brass, Dark Bronze, Polished Brass, Polished Chrome, Polished Nickel, Satin Brass, Satin Chrome, Satin Nickel.

Available in sizes (diameter): 25mm, 32mm, 38mm to achieve a coherent look across the cabinetry.

DIMENSIONS

Knob 25mm

Knob Diameter - 25mm

Rose Diameter - 25mm

Projection - 21.5mm

Knob 32mm

Knob Diameter - 32mm

Rose Diameter - 32mm

Projection - 27.5mm

Knob 38mm

Knob Diameter - 38mm

Rose Diameter - 38mm

Projection - 32mm

FINISH OPTIONS



Round Cupboard Knob HE836

| from £5.40 Price incl. VA | T, plus delivery | |
|------------------------------|-------------------------|---|
| Finish | (Select entry) | ~ |
| Diameter | (Select entry) | ~ |
| Backplate | (Select entry) | ~ |
| + | Add to Basket | |

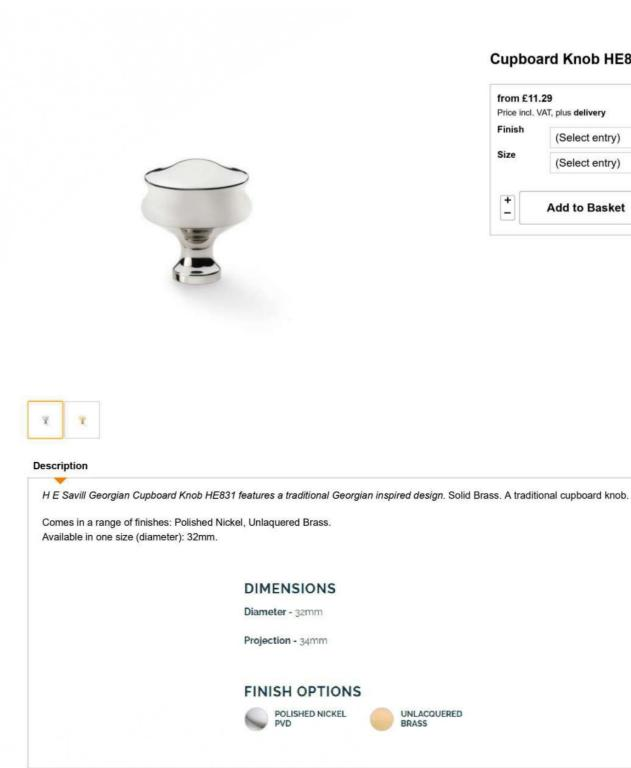


| ¥ | Ŧ | T | Ŧ | Ŧ | Ŧ | Ŧ | T | Ŧ |
|---|---|---|---|---|---|---|---|---|
|---|---|---|---|---|---|---|---|---|

Description

H E Savill Round **Cupboard knob HE836** is available in 2 sizes and 9 finishes. Solid Brass. A traditional cupboard knob. Comes in a range of finishes: Antique Brass, Black, Dark Bronze, Polished Brass, Polished Chrome, Polished Nickel, Satin Brass, Satin Chrome, Satin Nickel. Available in sizes (diameter): 32mm, 38mm to achieve a coherent look across the cabinetry. <u>HE836/32</u> Diameter 32mm Projection 29.5mm <u>HE836/38</u> Diameter 38mm Projection 32mm

Round_Cupboard_Knob



Cupboard Knob HE831

| Finish | (Select entry) | , |
|--------|----------------|---|
| Size | (Select entry) | ~ |
| + | Add to Basket | 1 |

Classic Cupboard Knob HE808

| from £10.7 Price incl. VA | 5 F, plus delivery | |
|------------------------------|------------------------------|---|
| Finish | (Select entry) | ~ |
| Diameter | (Select entry) | ~ |
| + | Add to Basket | |





Description

H E Savill Classic Cupboard Knob HE808. Solid Brass. A Traditional cupbard knob. Comes in a range of finishes: Antique, Dark Bronze PVD, Polished Chrome, Unlaquered PVD. Available in sizes (diameter): 32mm and 38mm.

| nob Diameter - 32mm ojection - 29mm nob Diameter - 38mm ojection - 34.5mm | mm | | | |
|------------------------------------------------------------------------------------|---------------------|-------------|-----------------|---|
| ann Nob Diameter - 38mm | 10b Diameter - 32mm | | | |
| nob Diameter - 38mm | ojection - 29mm | | | |
| nob Diameter - 38mm | | | | |
| | mm | | | |
| ojection - 34.5mm | ob Diameter - 38mm | | | |
| | ojection - 34.5mm | | | |
| INISH OPTIONS | INISH OPTIONS | | | |
| ANTIQUE BRASS DARK BRONZE POLISHED CHROME | | DARK BRONZE | POLISHED CHROME | 1 |
| UNLACQUERED | | | | |

Ringed Cupboard Knob HE832

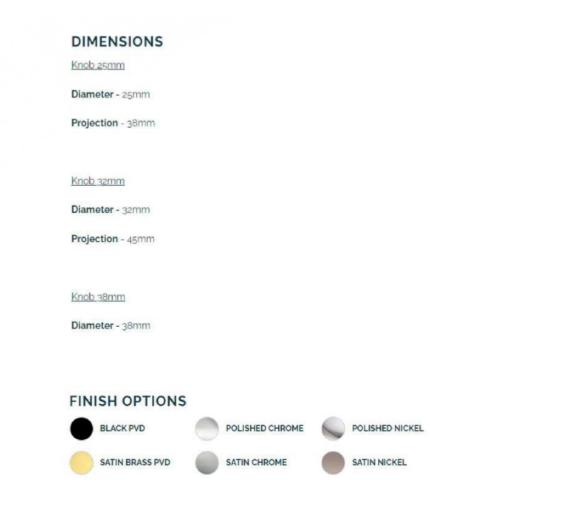
| 6 | - | |
|-----|---|--|
| III | | |
| U | | |
| | 1 | |
| (| - | |
| - | - | |

| | AT, plus delivery | |
|----------|-------------------|---|
| Finish | (Select entry) | ~ |
| Diameter | (Select entry) | • |
| + | Add to Basket | ٦ |



Description

H E Savill Ringed Cupboard Knob HE832 features a beautiful ringed design on round rose. Solid Brass. A traditional cupboard knob. Comes in a range of finishes: Black PVD, Polished Chrome, Polished Nickel, Satin Brass PVD, Satin Chrome, Satin Nickel. Available in sizes (diameter): 25mm, 32mm, 38mm to achieve a coherent look across the cabinetry.



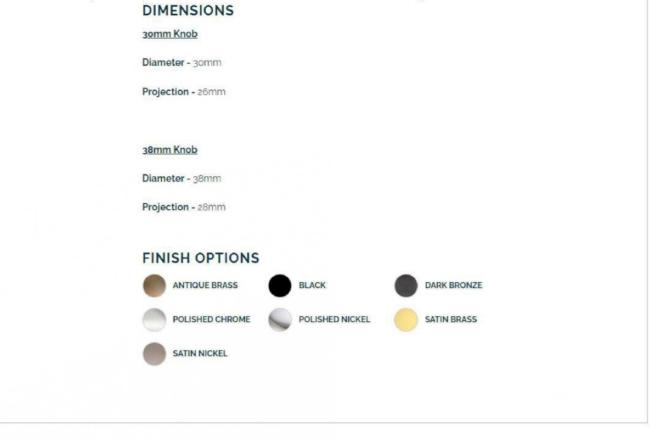
Plain Cupboard Knob HE821

| Finish | | |
|----------|----------------|---|
| rinish | (Select entry) | ~ |
| Diameter | (Select entry) | • |
| + | Add to Basket | ٦ |



Description

H E Savill Plain Cupboard Knob HE821 features a round knob with a sleek plain face. Solid Brass. A contemporary cupboard knob. Comes in a range of finishes: Antique Brass, Black, Dark Bronze, Polished Chrome, Polished Nickel, Satin Brass, Satin Nickel. Available in sizes (dimensions): 30mm, 38mm to achieve a coherent look across the cabinetry.



Round Backplates HE893

| Finish | Polished Nickel | ~ |
|----------|-----------------|---|
| Diameter | 25 MM | ~ |
| | | 1 |
| + | Add to Basket | |



Description

H E Savill Round Backplate's HE893 designed to mix and match with our cupboard knobs. Solid Brass. A contemporary backplate. Comes in a range of finishes: Antique Bronze, Black, Burnished Brass, Polished Chrome, Polished Nickel, Satin Brass. Available in sizes (diameter): 25mm, 30mm, 35mm, 40mm to achieve a coherent look across the cabinetry.

DIMENSIONS

<u>25mm</u>

Diameter - 25mm

Thickness - 3mm

30mm

Diameter - 30mm

Thickness - 3mm

35<u>mm</u>

Diameter- 35mm

Thickness - 3mm

<u>40mm</u>

Diameter - 40mm

Thickness - 3mm

FINISH OPTIONS

POLISHED CHROME

ANTIQUE BRONZE

BLACK

POLISHED NICKEL

SATIN BRASS

BURNISHED BRASS



Knurled Bar HE809

| Finish | (Select entry) | ~ |
|-------------|----------------|---|
| Centre Size | (Select entry) | ~ |
| + | Add to Basket | ٦ |

| 1 | 1 | 1 | 1 | 1 | 7 | 1 | Ţ | F | F | |
|---|---|---|---|---|---|---|---|---|-------|--|
| - | - | - | 1 | ľ | 1 | - | 1 | - | | |

Description

H E Savill Knurled Bar HE809 features a beautiful diamond knurled design. Solid Brass. A contemporary bar pull. Comes in a range of finishes: Antique Brass, Black PVD, Polished Chrome, Polished Nickel PVD, Satin Brass PVD, Satin Chrome and Satin Nickel PVD.

Available in sizes (centres): 128mm, 160mm, 224mm to achieve a coherent look across the cabinetry.

DIMENSIONS

Centres 128mm

Projection - 39mm

Bar Diameter - 15mm

Length - 166mm

Centres 160mm

Projection - 39mm

Bar Diameter - 15mm

Length - 198mm





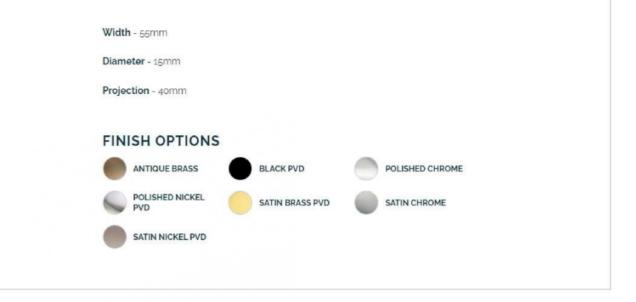
Knurled T-Bar HE801

| Finish | (Select entry) | ~ |
|----------|----------------|---|
| Diameter | (Select entry) | * |
| + | Add to Basket | 1 |



Description

H E Savill Knurled T-Bar HE801 features a beautiful diamond knurled design. Solid Brass. A contemporary T-bar pull. Comes in a range of finishes: Antique Brass, Black PVD, Polished Chrome, Polished Nickel PVD, Satin Brass PVD, Satin Chrome and Satin Nickel PVD. Available in one size (width): 55mm.



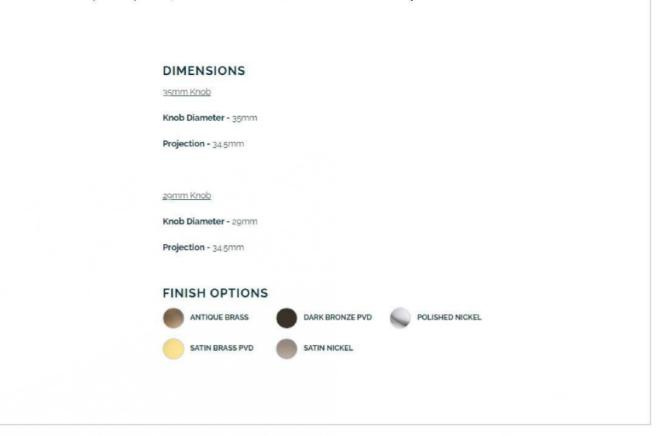
| Finish | (Select entry) | ~ |
|-------------|-----------------|---|
| Diameter | (concertentity) | |
| Diameter | (Select entry) | ~ |
| (+) | Add to Basket | 1 |





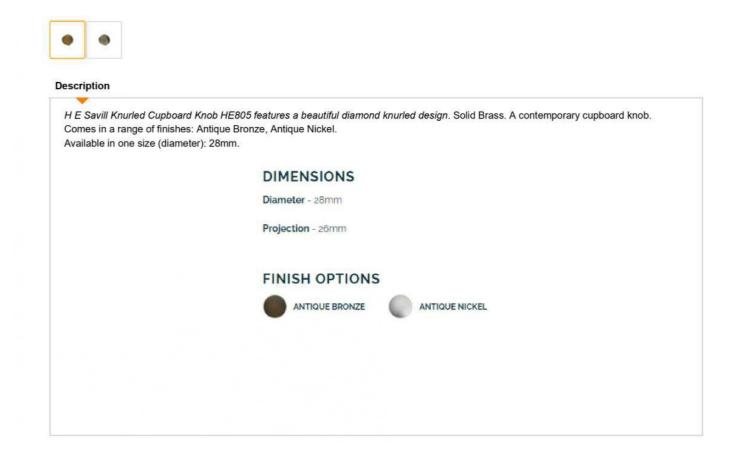
Description

H E Savill Knurled Cupboard Knob HE807 features a beautiful diamond knurled design. Solid Brass. A contemporary cupboard knob. Comes in a range of finishes: Antique Brass, Dark Bronze PVD, Polished Nickel, Satin Brass PVD, Satin Nickel. Available in sizes (diameter): 29mm, 35mm to achieve a coherent look across the cabinetry.





| Finish | | |
|----------|----------------|---|
| rinish | (Select entry) | ~ |
| Diameter | (Select entry) | ~ |
| + | Add to Basket | ٦ |





| £14.26 Price incl. VA | T, plus delivery | |
|--------------------------|-------------------------|---|
| Finish | (Select entry) | ~ |
| Diameter | (Select entry) | ~ |
| + | Add to Basket | |



Description

H E Savill Knurled Cupboard Knob HE841 features a beautiful diamond knurled design. Solid Brass. A contemporary cupboard knob. Comes in a range of finishes: Antique Brass, Black, Dark Bronze, Polished Brass, Polished Chrome, Polished Nickel, Satin Brass, Satin Chrome Satin Nickel.

Available in size (diameter): 38mm to achieve a coherent look across the cabinetry.

<u>Size Guide</u>

Diameter 38mm Projection 34.5mm





| inish | (Select entry) | ~ |
|----------|----------------|---|
| Diameter | (Select entry) | ~ |
| + | Add to Basket | ٦ |



Description

| H E Savill Knurled Cupboard Knob HE802 beautiful Round knurled design. Solid Brass. A contemporary cupboard kno Comes in a range of finishes: Antique Bronze, Antique Nickel, Satin Brass. | b. |
|-----------------------------------------------------------------------------------------------------------------------------------------------------------------------------------------------|----|
| Available in one size (diameter): 30mm. | |
| DIMENSIONS | |

| Diameter - 30mm |
|-------------------------------------------|
| Projection - 26mm |
| FINISH OPTIONS |
| ANTIQUE BRONZE ANTIQUE NICKEL SATIN BRASS |
| |
| |

Knurled Bar HE810

| Price incl. VA1 | , plus delivery | |
|-----------------|-----------------|---|
| Finish | (Select entry) | ~ |
| Centre Size | (Select entry) | ~ |
| ± , | Add to Basket |] |

Description

H E Savill Knurled Bar HE810 features a beautiful diamond knurled design. Solid Brass. A contemporary bar pull. Comes in a range of finishes: Antique Brass, Black PVD, Polished Nickel PVD, Satin Brass PVD, Satin Nickel PVD. Available in sizes (centres): 96mm, 128mm, 160mm, 192mm, 224mm, 448mm to achieve a coherent look across the cabinetry.

DIMENSIONS

Centres 96mm

Overall Length - 121mm

Bar Diameter - 12.5mm

Overall Projection - 32mm

Centres 192mm Centres 160mm Overall Length - 217mm Length - 185mm Bar Diameter - 125mm Bar Diameter - 12.5mm Overall Projection - 32mm Overall Projection - 32mm Centres 448mm Centres 224mm Length - 473mm Overall Length - 249mm Bar Diameter - 12.5mm Bar Diameter - 12.5mm Overall Projection - 32mm Overall Projection - 32mm

SATIN NICKEL

FINISH OPTIONS

ANTIQUE BRASS SATIN BRASS PVD

DARK BRONZE PVD POLISHED NICKEL

Knurled Cupboard Handle HE819

| Finish | | |
|-------------|----------------|---|
| | (Select entry) | ~ |
| Centre Size | (Select entry) | ¥ |
| + | Add to Basket |] |





Description

H E Savill Knurled Bar HE819 features a beautiful diamond knurled design. Solid Brass. A contemporary bar pull. Comes in a range of finishes: Antique Brass, Dark Bronze PVD, Satin Brass PVD. Available in one size (centres): 160mm.









Description

H E Savill Knurled Cupboard Knob HE800 features a beautiful diamond knurled design. Solid Brass. A contemporary cupboard knob. Comes in a range of finishes: Antique Brass, Black PVD, Polished Nickel PVD, Satin Brass PVD, Satin Nickel PVD.


Available in sizes (length): 20mm, 35mm to achieve a coherent look across the cabinetry.

| DIMENSIONS | | | |
|-----------------|------------------|-----------------|--|
| Knob zomm | | | |
| Length - 20mm | | | |
| Diameter - 19mm | | | |
| | | | |
| Knob 35mm | | | |
| Length - 35mm | | | |
| Diameter - 19mm | | | |
| FINISH OPTION | S | | |
| ANTIQUE BRASS | BLACK PVD | POLISHED NICKEL | |
| SATIN BRASS PVD | SATIN NICKEL PVD | | |
| | - | | |



Knurled Mixed Bar HE809

| Finish | (Select entry) |
|-------------|----------------|
| Centre Size | (Select entry) |
| + | Add to Basket |



Description

H E Savill Knurled Mixed Bar HE809 features a beautiful diamond knurled design. Solid Brass. A contemporary bar pull. Comes in a range of mixed finishes: Black PVD / Antique Brass, Polished Chrome / Satin Chrome, Satin Brass PVD / Black PVD. Available in sizes (centres): 128mm, 160mm, 224mm to achieve a coherent look across the cabinetry.

DIMENSIONS

Centres 128mm

Projection - 39mm

Bar Diameter - 15mm

Length - 166mm

Centres 160mm

Projection - 39mm

Bar Diameter - 15mm

Length - 198mm

Centres 224mm

Projection - 39mm

Bar Diameter - 15mm

Length - 262mm

FINISH OPTIONS



CHROME FINISH







Knurled Mixed Finish T-Bar HE801

| Finish | (Select entry) | ~ |
|----------|------------------|---|
| Diameter | (Select entry) ~ | |
| + | Add to Basket | |



Description

H E Savill Knurled Mixed Finish T-Bar HE801 features a beautiful diamond knurled design. Solid Brass. A contemporary T-bar pull. Comes in a range of finishes: Black PVD / Antique Brass, Polished Chrome / Satin Chrome, Satin Brass PVD / Black PVD. Available in one size (diameter): 15mm.



Reeded Bar HE809R

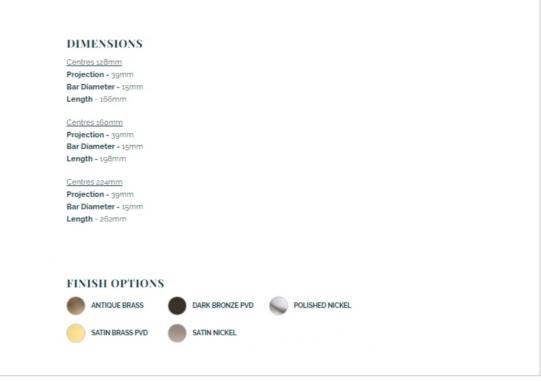
| from £25.89 Price incl. VAT | | |
|--------------------------------|----------------|---|
| Finish | (Select entry) | ~ |
| Centre Size | (Select entry) | • |
| + | Add to Basket | |





Description

H E Savill Reeded Bar HE809 features a beautiful Reeded design. Solid Brass. A contemporary bar pull. Comes in a range of finishes: Antique Brass, DarkBronze, Polished Nickel PVD, Satin Brass PVD and Satin Nickel PVD. Available in sizes (centres): 128mm, 160mm, 224mm to achieve a coherent look across the cabinetry.



Reeded T-Bar HE801R

| from £15.0 Price incl. VA | 1 T, plus delivery | |
|------------------------------|-------------------------------------|---|
| Finish | (Select entry) | ~ |
| Diameter | (Select entry) | ~ |
| + | Add to Basket | |





Description

H E Savill Reeded T-Bar HE801R features a beautiful reeded design. Solid Brass. A contemporary T-bar pull. Comes in a range of finishes: Antique Brass, Dark Bronze PVD, Polished Nickel PVD, Satin Brass PVD, and Satin Nickel PVD. Available in one size (width): 55mm.

| DIMENSIONS | | |
|------------------------------------------------------|-----------------|-----------------|
| Width - 55mm Diameter - 15mm Projection - 40mm | | |
| FINISH OPTION | S | |
| ANTIQUE BRASS | DARK BRONZE PVD | POLISHED NICKEL |
| SATIN BRASS PVD | SATIN NICKEL | |
| | | |

Reeded Cupboard Knob HE807R

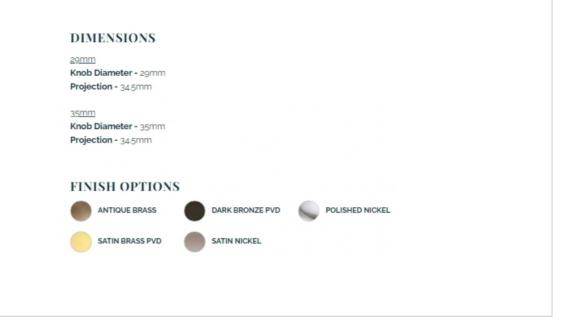
| from £13.70 Price incl. VAT |) F, plus delivery | |
|--------------------------------|-------------------------------------|---|
| Finish | (Select entry) | ~ |
| Diameter | (Select entry) | ~ |
| + | Add to Basket | |





Description

H E Savill Reeded Cupboard Knob HE807 features a beautiful Reeded design. Solid Brass. A contemporary cupboard knob. Comes in a range of finishes: Antique Brass, Dark Bronze PVD, Polished Nickel, Satin Brass PVD, Satin Nickel. Available in sizes (diameter): 29mm, 35mm to achieve a coherent look across the cabinetry.



| | | | | | Hammer | |
|----------------------------------------------------------------------------------------------|----------------------------|---|--------------|-------|--------------------------------|-----------------------------|
| | | | | | from £31.20 Price incl. VAT |) , plus delivery |
| | | | | | Finish | (Select entr |
| | | | | | Centre Size | (Select entr |
| Sarah Stranger P | the same far and | L | | | <u>+</u> | Add to Bask |
| | | | | | | |
| Description | | | | | | |
| H E Savill Hammered Bar Hi Comes in a range of finishes Available in one size (centre: | : Antique Brass, Dark Bron | | | | | |
| | Centres - 160mm | | | | | |
| | Overall Length - 198mm | ı | | | | |
| | Bar Diameter - 15mm | | | | | |
| | FINISH OPTION | S | | | | |
| | ANTIQUE BRASS | | DARK BRONZE | POLIS | SHED NICKEL | |
| | SATIN BRASS | • | SATIN NICKEL | | | |
| | | | | | | |

E817

| from £31.20 Price incl. VAT |) , plus delivery | |
|--------------------------------|-----------------------------|---|
| Finish | (Select entry) | ~ |
| Centre Size | (Select entry) | ~ |
| <u>+</u> , | Add to Basket |] |

Hammered Cupboard Knob HE816

| Finish | | |
|----------|----------------|---|
| | (Select entry) | ~ |
| Diameter | (Select entry) | ~ |
| + | Add to Basket | ٦ |





Description

H E Savill Hammered Cupboard Knob HE816 features a beautiful hammered design. Solid Brass. A contemporary cupboard knob. Comes in a range of finishes: Antique Brass, Dark Bronze, Polished Nickel, Satin Brass, Satin Nickel.

Available in sizes (diameter): 30mm, 35mm to achieve a coherent look across the cabinetry.

| DIMENSIONS | | | |
|-------------------|--------------|-----------------|--|
| 30mm Knob | | | |
| Diameter - gomm | | | |
| Projection - 32mm | | | |
| | | | |
| 35mm Knob | | | |
| Diameter - 35mm | | | |
| Projection - 32mm | | | |
| FINISH OPTIONS | | | |
| | DARK BRONZE | POLISHED NICKEL | |
| SATIN BRASS | SATIN NICKEL | | |
| | | | |

Hammered Cupboard Knob HE818

| from £14.4 Price incl. VA | D T, plus delivery | |
|------------------------------|-------------------------------------|---|
| Finish | (Select entry) | ~ |
| Diameter | (Select entry) | • |
| + | Add to Basket | |



| * * * * | • |
|---------|---|
|---------|---|

Description

H E Savill Hammered Cupboard Knob HE818 features beautiful hammered detailing. Solid Brass. A traditional cupboard knob. Comes in a range of finishes: Antique Brass, Dark Bronze, Polished Chrome and unlacquered brass. Available in sizes (diameter): 32mm, 38mm to achieve a coherent look across the cabinetry.

| DIMENSIONS |
|--------------------------------------------|
| <u>32mm</u> |
| Knob Diameter - 32mm |
| Projection - 2gmm |
| |
| 38mm |
| Knob Diameter - 38mm |
| Projection - 345mm |
| |
| |
| FINISH OPTIONS |
| ANTIQUE BRASS ODARK BRONZE POLISHED CHROME |
| UNLACQUERED BRASS |
| |
| |

Vertical Cupboard Knob HE827

| | AT, plus delivery | |
|--------|--------------------------|---|
| Finish | (Select entry) | ~ |
| Length | (Select entry) | ~ |
| + | Add to Basket | ٦ |





Description

H E Savill Vertical Cupboard Knob HE827 features a beautiful hammered design. Solid Brass. A contemporary cupboard knob.

Comes in a range of finishes: Antique Bronze, Burnished Brass, Satin Brass.

Available in sizes (width): 32mm, 38mm to achieve a coherent look across the cabinetry.



Horizonal Cupboard Knob HE824

| Finish | and floor descentes | |
|--------|---------------------|---|
| Finish | (Select entry) | ~ |
| Length | (Select entry) | ~ |
| + | Add to Basket | ٦ |





Description

H E Savill Horizonal Cupboard Knob HE824 features a beautiful hammered design. Solid Brass. A contemporary cupboard knob.

Comes in a range of finishes: Antique Bronze, Burnished Brass, Satin Brass.

Available in sizes (length): 32mm, 38mm to achieve a coherent look across the cabinetry.

| Knob.32mm Projection - 25mm Knob.38mm Length - 38mm Projection - 32mm FINISH OPTIONS ANTIQUE BRONZE | Length - 32mm Projection - 25mm Knob.38mm Length - 38mm Projection - 32mm | Length - 32mm Projection - 25mm Knob 38mm Length - 38mm Projection - 32mm | DIMENSIONS | | | |
|-----------------------------------------------------------------------------------------------------------------------------------------------------|----------------------------------------------------------------------------------------|----------------------------------------------------------------------------------------|-------------------|-----------------|-------------|--|
| Projection - 25mm Knob 38mm Length - 38mm Projection - 32mm FINISH OPTIONS | Projection - 25mm Knob 38mm Length - 38mm Projection - 32mm FINISH OPTIONS | Projection - 25mm Knob 38mm Length - 38mm Projection - 32mm FINISH OPTIONS | Knob 32mm | | | |
| Knob 38mm Length - 38mm Projection - 32mm FINISH OPTIONS | Knob 38mm Length - 38mm Projection - 32mm FINISH OPTIONS | Knob 38mm Length - 38mm Projection - 32mm FINISH OPTIONS | Length - 32mm | | | |
| Length - 38mm Projection - 32mm FINISH OPTIONS | Length - 38mm Projection - 32mm FINISH OPTIONS | Length - 38mm Projection - 32mm FINISH OPTIONS | Projection - 25mm | | | |
| Length - 38mm Projection - 32mm FINISH OPTIONS | Length - 38mm Projection - 32mm FINISH OPTIONS | Length - 38mm Projection - 32mm FINISH OPTIONS | | | | |
| Projection - 32mm FINISH OPTIONS | Projection - 32mm FINISH OPTIONS | Projection - 32mm FINISH OPTIONS | Knob 38mm | | | |
| FINISH OPTIONS | FINISH OPTIONS | FINISH OPTIONS | Length - 38mm | | | |
| | | | Projection - 32mm | | | |
| | | | | | | |
| ANTIQUE BRONZE BURNISHED BRASS SATIN BRASS | ANTIQUE BRONZE BURNISHED BRASS SATIN BRASS | ANTIQUE BRONZE BURNISHED BRASS SATIN BRASS | FINISH OPTIONS | | | |
| | | | ANTIQUE BRONZE | BURNISHED BRASS | SATIN BRASS | |

Hammered Cupboard Knob HE820

| Finish | (Select entry) | ~ |
|----------|----------------|---|
| Diameter | (,,, | |
| Jumeter | (Select entry) | ~ |
| + | Add to Basket | ٦ |





Description

H E Savill Hammered Cupboard Knob HE820 features a round hammered design. Solid Brass. A contemporary cupboard knob. Comes in a range of finishes: Antique Brass, Black PVD, Dark Bronze, Polished Chrome, Polished Nickel, Satin Brass, Satin Nickel. Available in sizes (diameter): 30mm, 38mm to achieve a coherent look across the cabinetry.

| DIMENSIONS |
|---------------------------------|
| <u>30mm Knob</u> |
| Knob Diameter - 30mm |
| Knob Depth - 7mm |
| Projection - 26mm |
| |
| 38mm Knob |
| Knob Diameter - 38mm |
| Knob Depth - 7mm |
| Projection - 28mm |
| |
| FINISH OPTIONS |
| ANTIQUE BRASS BLACK DARK BRONZE |
| |
| SATIN NICKEL |
| |
| |

Bamboo Bar HE809B

| from £36.43 Price incl. VAT | | |
|--------------------------------|----------------|---|
| Finish | (Select entry) | ~ |
| Centre Size | (Select entry) | ~ |
| + | Add to Basket | |



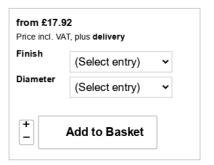


Description

H E Savill Bamboo Bar HE809B features a beautiful bamboo design. Solid Brass. A contemporary bar pull. Comes in a range of finishes: Antique Brass, Dark Bronze and Satin Brass. Available in one size (centres): 160mm.

| Overall Length - 198mm Fixing Centres - 160mm Projection - 39mm FINISH OPTIONS ANTIQUE BRASS DARK BRONZE PVD SATIN BRASS PVD | DIMENSIONS | |
|------------------------------------------------------------------------------------------------------------------------------------------|----------------|---------------------------------|
| Projection - 39mm FINISH OPTIONS | | |
| | - | |
| | | |
| | | |
| | | |
| ANTIQUE BRASS O DARK BRONZE PVD SATIN BRASS PVD | FINISH OPTIONS | |
| • • | ANTIQUE BRASS | DARK BRONZE PVD SATIN BRASS PVD |
| | | • |

Bamboo T-Bar HE801B







Description

H E Savill Bamboo T-Bar HE801 features a beautiful bamboo design. Solid Brass. A contemporary T-bar pull. Comes in a range of finishes: Antique Brass, Satin Brass PVD, Dark Bronze. Available in one size (width): 55mm.



Diameter - 15mm Width - 55mm Projection - 40mm



DARK BRONZE PVD

SATIN BRASS PVD

Solid Brass Cabinet Butt Hinge

| from £5.2 | 2 AT, plus delivery | |
|-----------|--------------------------------------|---|
| Length | (Select entry) | ~ |
| Finish | (Select entry) | ~ |
| + | Add to Basket | |




Description

H E Savill Heavy Pattern Solid Brass Cabinet Butt Hinge - Pair.

Comes in a range of finishes: Antique Brass, Dark Bronze, Pewter Effect, Polished Brass, Polished Chrome, Polished Nickel, Satin Brass and Satin Chrome.

Available in sizes (Length): 50mm, 64mm, 75mm.



207C Broad Kitchen Butt Hinge

~

| from £ | 24.70 | |
|-----------|------------------------------|---|
| Price inc | l. VAT, plus delivery | |
| Size | (Select entry) | ~ |
| Туре | (Select entry) | ~ |
| Finish | (Select entry) | |
| + | Add to Baske | t |
| | | |





Description

Made in England

Priced per pair

This superb quality, hand finished *Chrome Nickel Plated Kitchen Butt Hinge* is made of solid brass in a timelessly elegant classic design. Perfect for your kitchen drawers and cabinets or cupboard doors, it will add value to your dream kitchen, bathroom, bedroom or home office. Our standard finish is polished nickel (4-5 days delivery). Other finishes available are polished chrome, satin chrome and satin nickel. Our bespoke service naturally takes a little longer. If on a tight deadline, please call us immediately and we shall do our utmost to supply your items to meet your timescale.

Finishes

The colour of nickel has more of a blue tone compared to chrome.



PCP Polished Chrome



me Polished Nickel



SCP SNP Satin Chrome Satin Nickel

2300 Kitchen Butt Hinge

| from £ | 28.99 I. VAT, plus delivery |
|--------|----------------------------------------------|
| Size | (Select entry) V |
| Туре | (Select entry) ~ |
| Finish | (Select entry) ~ |
| + | Add to Basket |





Description

Made in England

Priced per pair

This superb quality, hand finished Chrome Nickel Plated Kitchen Butt Hinge is made of solid brass in a timelessly elegant classic design, sold in Pairs.

Perfect for your kitchen drawers and cabinets or cupboard doors, it will add value to your dream kitchen, bathroom, bedroom or home office. Our standard finish is polished nickel (4-5 days delivery). Other finishes available are polished chrome, satin chrome and satin nickel. Our bespoke service naturally takes a little longer. If on a tight deadline, please call us immediately and we shall do our utmost to supply your items to meet your timescale.

The colour of nickel has more of a blue tone compared to chrome.

Finishes

PNP

Polished Nickel



Polished Chrome



Satin Chrome

Satin Nickel

2300/A Ball Finial Kitchen Butt Hinge

| Price inc Size | I. VAT, plus delivery | |
|-------------------|------------------------------|---|
| OILC | (Select entry) ~ | |
| Туре | (Select entry) 🗸 | |
| Finish | (Select entry) | • |
| + | Add to Basket | |





Description

Made in England

Priced per pair

This superb quality, hand finished Chrome Nickel Plated Kitchen Ball Finial Butt Hinge is made of solid brass in a timelessly elegant classic design, sold in Pairs.

Perfect for your kitchen drawers and cabinets or cupboard doors, it will add value to your dream kitchen, bathroom, bedroom or home office. Our standard finish is polished nickel (4-5 days delivery). Other finishes available are polished chrome, satin chrome and satin nickel. Our bespoke service naturally takes a little longer. If on a tight deadline, please call us immediately and we shall do our utmost to supply your items to meet your timescale.

The colour of nickel has more of a blue tone compared to chrome.

Finishes







SCP Polished Nickel Satin Chrome



Satin Nickel



2300/B Steeple Finial **Kitchen Butt Hinge**

| from £4 Price inc | 14.49 I. VAT, plus delivery | |
|----------------------|----------------------------------------------|---|
| Size | (Select entry) ~ | |
| Туре | (Select entry) 🗸 | |
| Finish | (Select entry) | ~ |
| + | Add to Basket | |



Description

Made in England

Priced per pair

This superb quality, hand finished Chrome Nickel Plated Kitchen Steeple Finial Butt Hinge is made of solid brass in a timelessly elegant classic design, sold in Pairs.

Perfect for your kitchen drawers and cabinets or cupboard doors, it will add value to your dream kitchen, bathroom, bedroom or home office. Our standard finish is polished nickel (4-5 days delivery). Other finishes available are polished chrome, satin chrome and satin nickel. Our bespoke service naturally takes a little longer. If on a tight deadline, please call us immediately and we shall do our utmost to supply your items to meet your timescale.

The colour of nickel has more of a blue tone compared to chrome.

Finishes

PNP

Polished Nickel



Polished Chrome



SCP Satin Chrome

SNP Satin Nickel

HE200-grp Knurled Lever on Round Rose - Pair

| from £63 Price incl. | .20 /AT, plus delivery | |
|-------------------------|-----------------------------------------|---|
| Finish | (Select entry) | ~ |
| + | Add to Basket | |





Description

H E Savill Knurled Lever on Round Rose - Pair *features a* **modern** diamond-cut knurled pattern, against a mitred cylindric stem silhouette, finished with a plain round rose. . *Solid Brass. A contemporary Lever Handle.* Comes in a range of finishes: Antique Brass, Dark Bronze PVD, Polished Nickel, Satin Brass PVD.

HE201-grp Plain Lever on Round Rose - Pair

| from £61 Price incl. | .97 /AT, plus delivery | |
|-------------------------|-----------------------------------------|---|
| Finish | (Select entry) | ~ |
| + | Add to Basket | |





Description

H E Savill Plain Lever on Round Rose - Pair features a modern plain barrel lever, against a square silhouette, finished with a plain round rose. . Solid Brass. A contemporary Lever Handle.

Comes in a range of finishes: Antique Brass, Dark Bronze PVD, Polished Nickel, Satin Brass PVD.

HE202-grp Reeded Lever on Round Rose - Pair

| from £63 Price incl. \ | . 20 /AT, plus delivery | |
|---------------------------|------------------------------------------|---|
| Finish | (Select entry) | ~ |
| + | Add to Basket | |





Description

H E Savill Reeded Lever on Round Rose - Pair *features a* **modern** linear-designed barrel-shaped lever, against a square silhouette, finished with a plain round rose. *Solid Brass. A contemporary Lever Handle.* Comes in a range of finishes: Antique Brass, Dark Bronze PVD, Polished Nickel, Satin Brass PVD.

HE210-grp Knurled Lever on Round Rose - Pair

| from £62 Price incl. \ | /AT, plus delivery | |
|---------------------------|---------------------------|---|
| Finish | (Select entry) | ~ |
| + | Add to Basket | |





Description

H E Savill Knurled Lever on Round Rose - Pair *features a* **modern** diamond-cut knurled pattern, against a mitred cylindric stem silhouette, finished with a plain round rose. . *Solid Brass. A contemporary Lever Handle.* Comes in a range of finishes: Antique Brass, Dark Bronze PVD, Polished Nickel, Satin Brass PVD.

HE220-grp Knurled Lever on Round Rose - Pair

| from £69 Price incl. \ | .74 /AT, plus delivery | |
|---------------------------|-----------------------------------------|---|
| Finish | (Select entry) | ~ |
| + | Add to Basket | |





Description

H E Savill Knurled Lever on Round Rose - Pair *features a* **modern** diamond-cut **knurled pattern**, against a T-bar cylindric stem silhouette, finished with a **plain round rose**. *Solid Brass. A contemporary Lever Handle.* Comes in a range of finishes: Antique Brass, Dark Bronze PVD, Polished Nickel, Satin Brass PVD.

HE222-grp Reeded Lever on Round Rose - Pair

| from £69. Price incl. V | 74 ⁄AT, plus delivery | |
|----------------------------|----------------------------------------|---|
| Finish | (Select entry) | ~ |
| + | Add to Basket | |





Description

H E Savill Reeded Lever on Round Rose - Pair *features a* **stylish reeded textured** lever, against a T-bar cylindric stem silhouette, finished with a **plain round rose**. *Solid Brass. A contemporary Lever Handle*.

Comes in a range of finishes: Antique Brass, Dark Bronze PVD, Polished Nickel, Satin Brass PVD.

HE223-grp Hammered Lever on Round Rose - Pair

| from £76 Price incl. | . 06 /AT, plus delivery | |
|-------------------------|------------------------------------------|---|
| Finish | (Select entry) | ~ |
| + | Add to Basket | |





Description

H E Savill Hammered Lever on Round Rose - Pair *features a* **stylish hammered** lever, against a T-bar cylindric stem silhouette, finished with a plain round rose. *Solid Brass. A contemporary Lever Handle.* Comes in a range of finishes: Antique Brass, Dark Bronze PVD, Satin Brass PVD.

HE300 Door Knob - Pair

(Select entry)

(Select entry)

Add to Basket

~

~

from £18.65

Finish

+

-

Diameter

Price incl. VAT, plus delivery



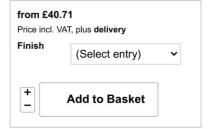


Description

HE3020Door Knob - Pair, are exquisitely crafted from **solid brass** at exceptional prices. They have a **traditional mushroom shape** that has been created using **classical British designs**. This mortice door knob is **unsprung**. Solid Brass. A contemporary Door Knob. Comes in a range of finishes: Antique Brass, Polished Nickel, Polished Chrome, Polished Unlacquered Brass. Available in 2 sizes 41mm and 51mm.

HE301 Mortice Door Knob -Pair







Description

HE301 Mortice Door Knob - Pair, are exquisitely crafted from **solid brass** with a traditional **Georgian inspired shape**. A contemporary Door Knob.

Diameter of knob 50mm

Diameter of Backplate 60mm

Projection 59mm

HE302 Hammered Mortice Door Knob - Pair

(Select entry)

Add to Basket

~

from £66.24

Finish

+

-

Price incl. VAT, plus delivery



Description

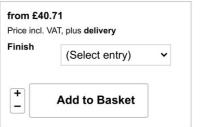
HE302 Hammered Mortice Door Knob - Pair, are **uniquely handcrafted** finished with a **hammered** effect including a tactile grip with a fluted stem design with a circular rose with visible fixings. This mortice door knob is **unsprung**. Solid Brass. A contemporary Door Knob. Diameter of knob 50mm

Diameter of Backplate 60mm

Projection 59mm

HE303 Mortice Door Knob -Pair







Description

HE303 Mortice Door Knob - Pair, are designed with a classic ringed design. This *mortice knob* comes in a range of finishes to suit a variation of contemporary and classically designed interiors. This mortice door knob is unsprung. Solid Brass. A contemporary Door Knob. Diameter of knob 50mm

Diameter of Backplate 60mm

Projection 59mm

Comes in a range of finishes: Antique Brass, Dark Bronze PVD, Polished Nickel, Satin Brass PVD.

HE304 Mortice Door Knob -Pair

| Price incl. | /AT, plus delivery | |
|-------------|---------------------------|---|
| Finish | (Select entry) | ~ |
| + | Add to Basket | |



Description

HE304 Mortice Door Knob - Pair, classic ringed design yet simple finish to the knobs with a 50mm diameter. This mortice door knob is **unsprung**. Solid Brass. A contemporary Door Knob.

Diameter of knob 50mm

Diameter of Backplate 60mm

Projection 63mm

HE831 Standard Profile Round Escutcheon with Cover

| Price incl. \ | /AT, plus delivery | |
|---------------|---------------------------|---|
| inish | (Select entry) | ~ |
| + | Add to Basket | |





Description

HE831 Standard Profile *Round Escutcheon* are **finely** crafted solid brass escutcheons, they are to achieve an **everlasting style**, **highly polished** on all apparent areas but ages to peak the details and design of the product designed to work with standard UK lock profiles.

HE383 Standard Profile Ellipse Escutcheon

| Price incl. \ | /AT, plus delivery | |
|---------------|---------------------------|---|
| Finish | (Select entry) | ~ |
| + | Add to Basket | |





Description

HE383 Standard Profile Ellipse Escutcheon is the finalising touch for locking doors with keyholes in a **simple** and **traditional oval design**, easy to fit face-fix. This escutcheon is to be paired with a standard keyhole.

HE380 Standard Profile Round Escutcheon

| from £2.3 Price incl. | 37 /AT, plus delivery | |
|--------------------------|----------------------------------------|---|
| Finish | (Select entry) | ~ |
| + | Add to Basket | |





Description

HE380 Standard Profile Round Escutcheon is a high-end quality escutcheon that has been crafted from solid brass to a standard profile round escutcheon compatible with standard UK locks.

HE382 Standard Profile Round Escutcheon with Cover

| Price incl. | /AT, plus delivery | |
|-------------|---------------------------|---|
| inish | (Select entry) | ~ |
| + | Add to Basket | |





Description

HE 382 Standard Profile Round Escutcheon with Cover are beautifully crafted **solid brass escutcheons** in a UK **standard profile design** to work with standard UK locks.

HE384 Standard Profile Ellipse Escutcheon with Cover

| 0 | |
|----|---|
| 61 | |
| 00 | X |
| | |

| Price incl. | /AT, plus delivery | |
|-------------|---------------------------|---|
| inish | (Select entry) | ~ |
| + | Add to Basket | |



Description

HE384 Standard Profile Ellipse Escutcheon with Cover This escutcheon will help to prevent draughts and offer a level of privacy, suited to work with **UK standard locks**

HE385 Standard Profile Ellipse Escutcheon with Cover

| Price incl. \ | /AT, plus delivery | |
|---------------|---------------------------|---|
| Finish | (Select entry) | ~ |
| + | Add to Basket | |





Description

HE385 Standard Profile Ellipse Escutcheon with Cover This escutcheon will help to prevent draughts and offer a level of privacy, suited to work with **UK standard locks**

HE390 Euro Profile Concealed Fix Escutcheon

| from £6. | 89 VAT, plus delivery | |
|----------|----------------------------------------|---|
| Finish | (Select entry) | ~ |
| + | Add to Basket | |





Description

HE 390 Euro Profile Concealed Fix Escutcheon Solid Brass These Escutcheons are exquisitely crafted **solid brass** escutcheons in Euro and **standard lock** profiles to be used with Euro and standard UK locks.

Comes in a range of finishes: Dark Bronze, Satin Brass, Black Powder Coat, Antique Brass, Dark Bronze PVD, Polished Nickel PVD, Satin Brass PVD, Italian Brass.

HE391 Euro Profile Concealed Fix Escutcheon

| from £6. Price incl. | 89 VAT, plus delivery | |
|-------------------------|----------------------------------------|---|
| Finish | (Select entry) | ~ |
| + | Add to Basket | |





Description

HE 391 *Euro Profile Concealed Fix Escutcheon* Solid Brass These Escutcheons are exquisitely crafted **solid brass** escutcheons in Euro and **standard lock** profiles to be used with Euro and standard UK locks.

Comes in a range of finishes: Dark Bronze, Satin Brass, Black Powder Coat, Antique Brass, Dark Bronze PVD, Polished Nickel PVD, Satin Brass PVD, Italian Brass.

HE399 Standard Profile Victorian Escutcheon

| from £ ⁴ Price inc | 1.21 I. VAT, plus delivery | |
|----------------------------------|--------------------------------------|---|
| Finish | (Select entry) | ~ |
| + | Add to Basket | |



| | 0 | 9 | 0 | 9 | Ċ | 3 | 0 | 0 |
|--|---|---|---|---|---|---|---|---|
|--|---|---|---|---|---|---|---|---|

Description

HE 399 Standard Profile Victorian Escutcheon Solid Brass. is a quality escutcheon that had been beautifully crafted from solid brass to **standard profile**, with a **simple design** to decorate locks for doors.

Comes in a range of finishes: Dark Bronze, Polished Chrome, Polished Nickel, Satin Brass, Satin Chrome, Satin Nickel, Antique Bronze, Black Powder Coat, Polished Brass Unlacquered.

| | from £15 | 006k HE772 .08 /AT, plus delivery (Select entry) ~ (Select entry) ~ |
|---------------------------------------------------------------------------------------------------------------------------------------------------------------------------------------------------------------------------------------------------------------------------|----------|---------------------------------------------------------------------------------|
| | | Add to Basket |
| | | |
| Description | | |
| Description <i>H E Savill Coat Hook HE772 traditional Victorian design</i> . Solid Brass. A traditional coat hook. Comes in a range of finishes: Antique Bronze, Polished Chrome, Polished Nickel, Unlaquered I Available in one size (oval plate): 60mm x 50mm. | Brass. | |
| H E Savill Coat Hook HE772 traditional Victorian design. Solid Brass. A traditional coat hook. Comes in a range of finishes: Antique Bronze, Polished Chrome, Polished Nickel, Unlaquered I | Brass. | |
| <i>H E Savill Coat Hook HE772 traditional Victorian design.</i> Solid Brass. A traditional coat hook. Comes in a range of finishes: Antique Bronze, Polished Chrome, Polished Nickel, Unlaquered I Available in one size (oval plate): 60mm x 50mm. | Brass. | |

FINISH OPTIONS

ANTIQUE BRONZE

UNLACQUERED BRASS

| Size (Select entry) ~ | | (Select entry) | ~ |
|-----------------------|------|----------------|---|
| | Size | (Select entry) | • |
| . | | | 7 |

Coat Hook HE770

| Size 110mm | ~ |
|------------|---|



Description

H E Savill Coat Hook HE770 traditional Victorian design. Solid Brass. A traditional coat hook. Comes in a range of finishes: Antique Brass, Antique Iron, Black Powder Coat, Dark Bronze, Polished Chrome, Polished Nickel, Satin Brass, Satin Chrome, Satin Nickel, Unlaquered Brass. Available in one size (height): 110mm. DIMENSIONS Overall Height - 110mm **FINISH OPTIONS** BLACK POWDER COAT ANTIQUE BRASS ANTIQUE IRON DARK BRONZE POLISHED CHROME POLISHED NICKEL SATIN BRASS SATIN CHROME SATIN NICKEL UNLACQUERED BRASS



Double Robe Hook HE771

| Finish | (Select entry) | ~ |
|--------|----------------|---|
| Size | (Select entry) | • |
| + | Add to Basket | 1 |



Description

H E Savill Double Robe Hook HE771 traditional Victorian design. Solid Brass. A traditional Robe Hook. Comes in a range of finishes: Antique Bronze, Polished Chrome, Polished Nickel, Unlaquered Brass. Available in size, Oval Plate: 60mm x 50mm to achieve a coherent look across the cabinetry.

| DIMENSIONS |
|------------------------------------------------|
| Oval Plates - 6omm x 5omm |
| Projection - 58mm |
| FINISH OPTIONS |
| ANTIQUE BRONZE OPLISHED CHROME OPLISHED NICKEL |
| UNLACQUERED |
| |

HE775 Knurled Coat Hook

| from £13 Price incl. | 3.23 VAT, plus delivery | |
|-------------------------|----------------------------|---|
| Finish | (Select entry) | ~ |
| + | Add to Basket | |





Description

H E Savill HE775 Knurled Coat Hook is a cylindrical wall mounted coat hook with a diamond knurling around the cylinder of the hook. It has a small rose and is a **peg style coat hook**. Solid Brass. A contemporary Lever Handle. 48mm Length

Comes in a range of finishes: Antique Brass, Dark Bronze PVD, Polished Nickel, Satin Brass PVD.

HE600 Knurled Door Stop

| from £11 Price incl. | VAT, plus delivery | |
|-------------------------|---------------------------|---|
| Finish | (Select entry) | ~ |
| + | Add to Basket | |





Description

HE600 Knurled Door Stop is a wall fitted door stop that features a modern diamond-cut **knurled** pattern, with a plain smooth finish along the base and a black rubber top to avoid marks and indentations on doors. *Solid Brass.*

Comes in a range of finishes: Antique Brass, Dark Bronze PVD, Polished Nickel, Satin Brass PVD, Satin Nickel.

SAMUEL HEATH

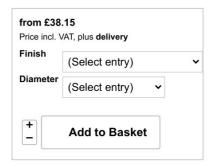
Handmade in England

Samuel Heath are masters in the design and manufacture of luxury brass bathroom fixtures and architectural hardware, afforded by 200 years of expertise.






796 Cupboard Knob







783 Cupboard Knob

| from £ | I. VAT, plus delivery | |
|--------|------------------------------|---|
| Finish | (Select entry) | ~ |
| + | Add to Basket | |





784 Cupboard Knob

| from £ | l. VAT, plus delivery | |
|--------|------------------------------|---|
| Finish | (Select entry) | ~ |
| + | Add to Basket | |







786 Plane Ball Cupboard Knob

| Price incl. V | /AT, plus delivery | |
|---------------|---------------------------|---|
| Finish | (Select entry) | ~ |
| Diameter | (Select entry) ~ | |
| + | Add to Basket | |





787 Reeded Cupboard Knob

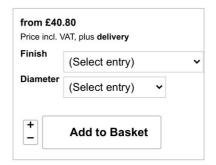
| Price incl. V | AT, plus delivery | |
|---------------|--------------------------|---|
| Finish | (Select entry) | ~ |
| Diameter | (Select entry) ~ | |
| + | Add to Basket | |







788 Cupboard Knob







789 Reeded Cupboard Knob

| Price incl. V | AT, plus delivery | |
|---------------|--------------------------|---|
| Finish | (Select entry) | ~ |
| Diameter | (Select entry) ~ | |
| + | Add to Basket | |







797 Reeded Cupboard Knob

| Price incl. V | /AT, plus delivery | |
|---------------|---------------------------|---|
| Finish | (Select entry) | ~ |
| Diameter | (Select entry) ~ | |
| + | Add to Basket | |

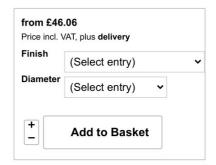








798 Cupboard Knob

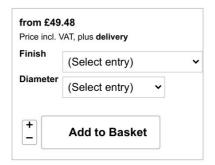









799 Cupboard Knob





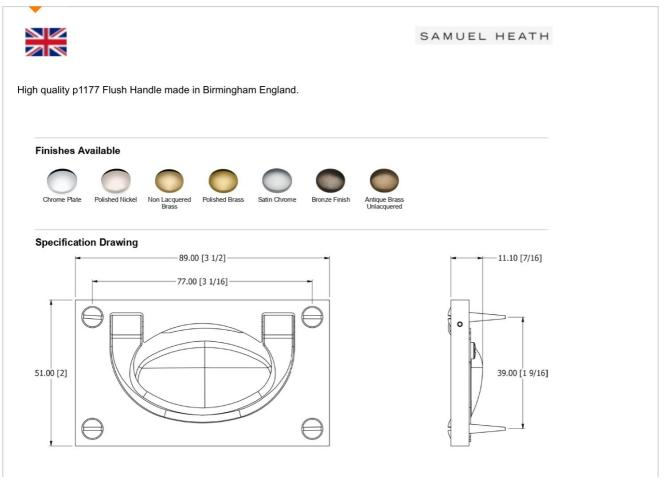




p1177 Flush Handle

| | l. VAT, plus delivery |
|--------|------------------------------|
| Finish | (Select entry) |
| Length | (Select entry) V |
| + | Add to Basket |



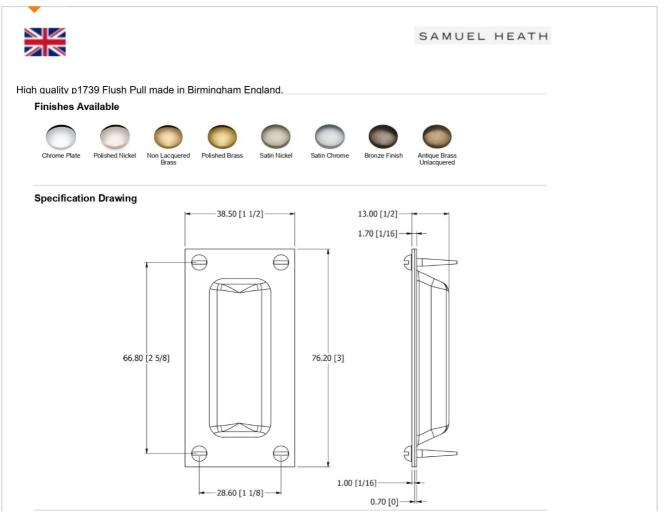




p1739 Flush Pull

| Price inc | I. VAT, plus delivery | |
|-----------|------------------------------|---|
| Finish | (Select entry) | ~ |
| + | Add to Basket | |



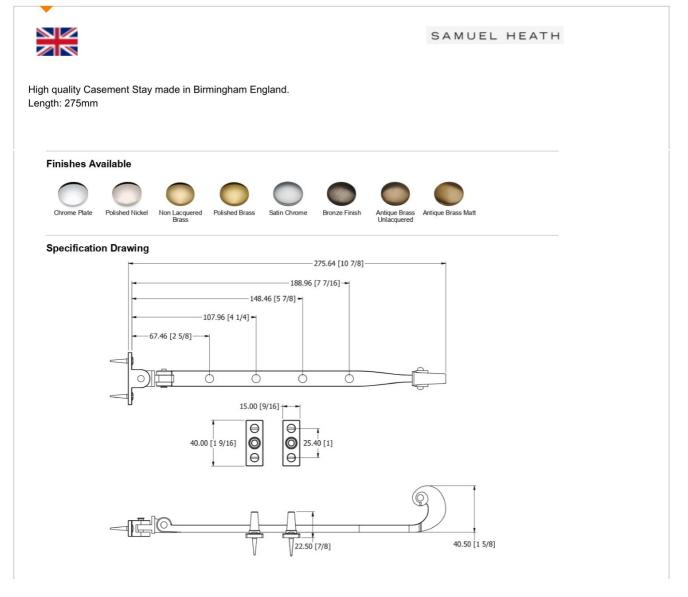


4293 Casement Stay

| from £' | 153.60 I. VAT, plus delivery | |
|---------|-----------------------------------------------|---|
| Finish | (Select entry) | ~ |
| + | Add to Basket | |







4512 Casement Stay

| from £ | 139.20 I. VAT, plus delivery |
|--------|-----------------------------------------------|
| Finish | (Select entry) ~ |
| Size | (Select entry) ~ |
| + | Add to Basket |





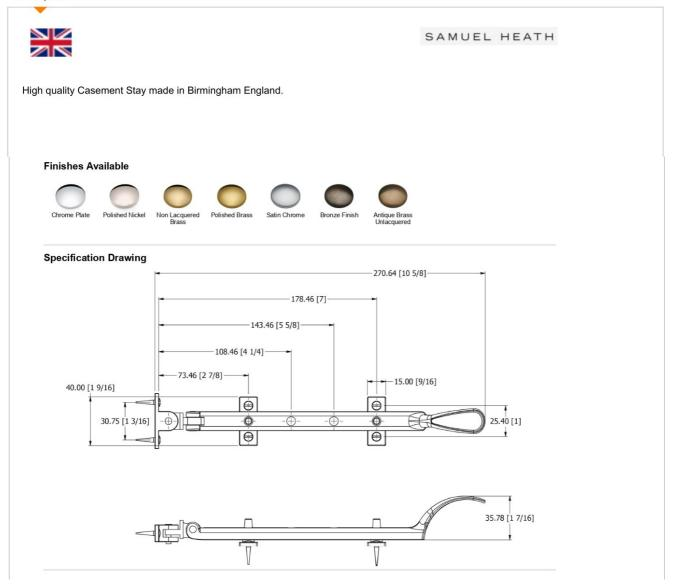
| SAMUEL a quality Casement Stay made in Birmingham England. | - HEATH |
|----------------------------------------------------------------------------------------------------------------------------------------------------------------------------------------------------------------------------------------------------------------------------------------------------------------------------------------------------------------------------------------------------------------------------------------------------------------------------------------------------------------------------------------------------------------------------------------------------------------------------------------------------------------------------------------------------------------------------------------------------------------------------------------------------------------------------------------------------------------------------------------------------------------------------------------------------------------------------------------------------------------------------------------------------------------------------------------------------------------------------------------------------------------------------------------------------------------------------------------------------------------------------------------------------------------------------------------------------------------------------------------------------------------------------------------------------------------------------------------------------------------------------------------------------------------------------------------------------------------------------------------------------------------------------------------------------------------------------------------------------------------------------------------------------------------------------------------------------------------------------------------------------------------------------------------------------------------------------------------------------------------------------------------------------------------------------------------|----------------|
| Finishes Available | |
| Chrome Plate Image: Solution of the points of the poin | shed Gold Matt |
| Specification Drawing 226.64 [8 15/16] 30.75 [1 3/16] 40.00 [1 9/16] 40.00 [1 9/16] E | |
| |) |

4514 Casement Stay

| from £ | 1 29.60 I. VAT, plus delivery | |
|--------|------------------------------------------------|---|
| Finish | (Select entry) | ~ |
| Size | (Select entry) 🗸 | |
| + | Add to Basket | |







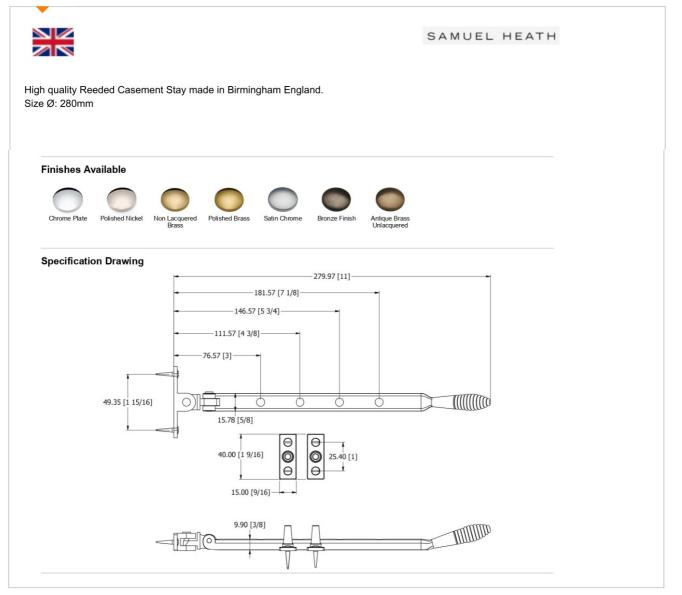
4518 Reeded Casement Stay

| from £ | 144.00 :I. VAT, plus delivery | |
|--------|------------------------------------------------|---|
| Finish | (Select entry) | ~ |
| + | Add to Basket | |



Description

-

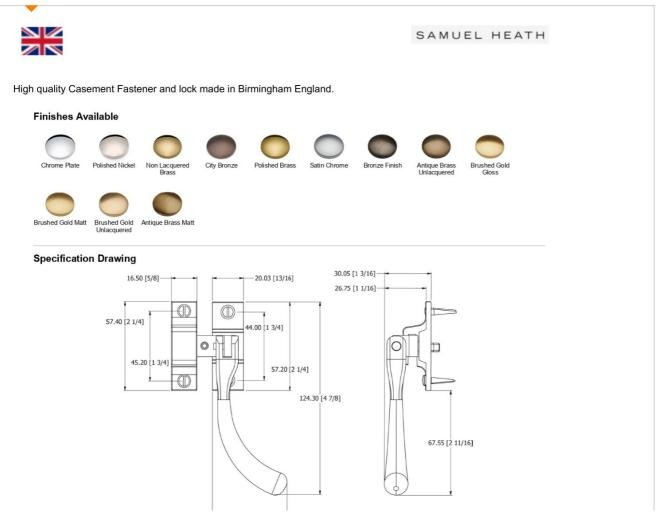




4511 Casement Fastener + Lock

| Price inc | I. VAT, plus delivery | |
|-----------|------------------------------|---|
| Finish | (Select entry) | ~ |
| Туре | (Select entry) ~ | |
| + | Add to Basket | |









SAMUEL HEATH $\searrow \mathbb{Z}$ High quality Casement Fastener made in Birmingham England. Finishes Available Chrome Plate Polished Nickel Polished Brass Satin Chrome Bronze Finish Non Lacquered Brass Antique Brass Unlacquered **Specification Drawing** -8.33 [5/16] MAX 16.00 [5/8] 24.87 [1]-€ -OD 51.90 [2 1/16] 45.80 [1 13/16] 62.60 [2 7/16] I 131.77 [5 3/16]

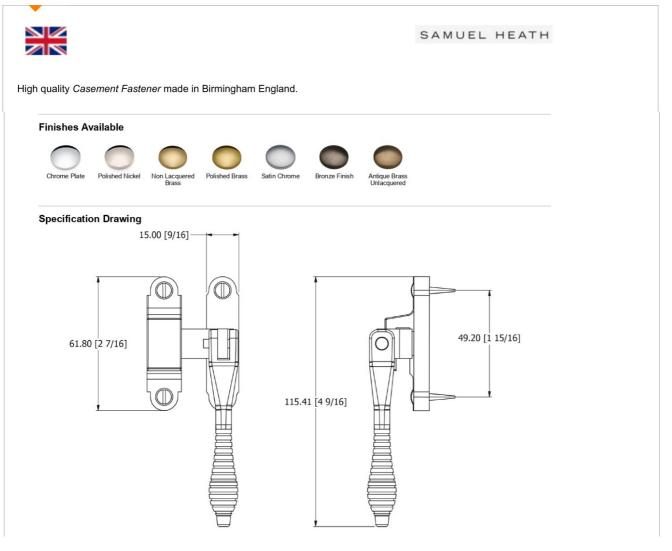
4513 Casement Fastener

| Frice inc | I. VAT, plus delivery | |
|-----------|------------------------------|---|
| Finish | (Select entry) | ~ |
| Туре | (Select entry) 🗸 | |
| + | Add to Basket | |



04 14

Description



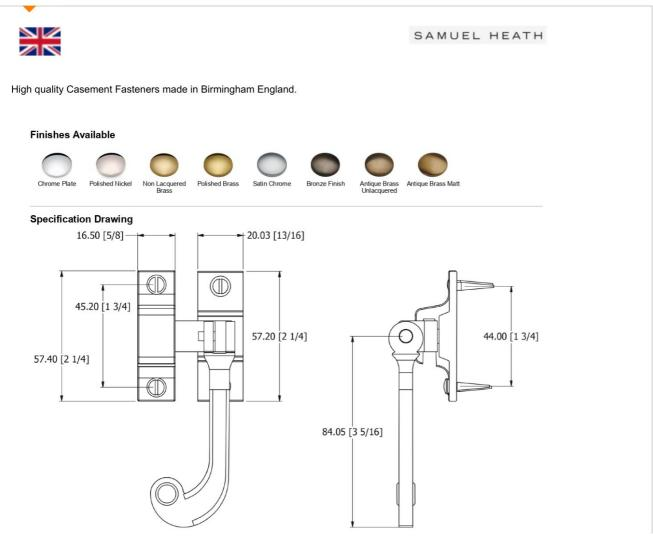
4517 Casement Fastener

| Price inc | I. VAT, plus delivery | |
|-----------|------------------------------|---|
| Finish | (Select entry) | ~ |
| Туре | (Select entry) 🗸 | |
| + | Add to Basket | |



84 IH

Description



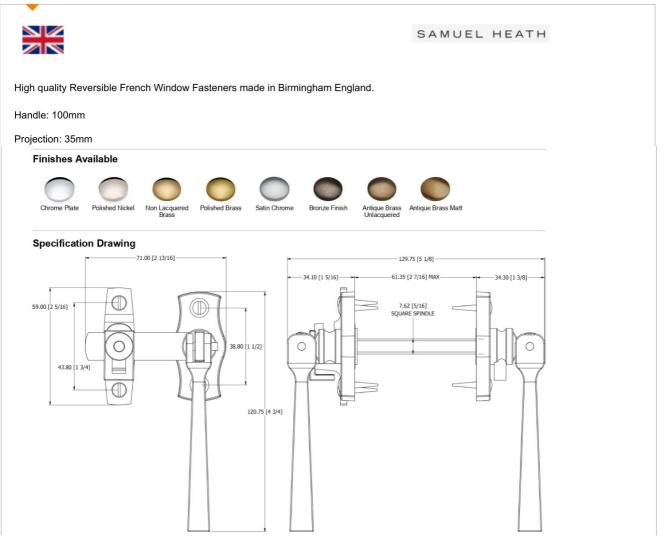
4525 Casement Fasteners

| Price inc | I. VAT, plus delivery | |
|-----------|------------------------------|---|
| Finish | (Select entry) | ~ |
| Туре | (Select entry) ~ | |
| + | Add to Basket | |



989 981

Description

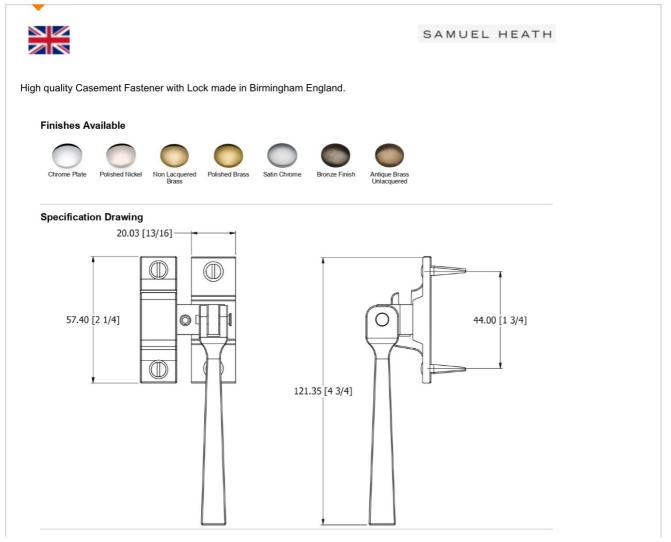


4526 Reversible French Window Fasteners

| Price inc | I. VAT, plus delivery | |
|-----------|------------------------------|---|
| Finish | (Select entry) | ~ |
| + | Add to Basket | |







4527 Casement Fastener and Lock

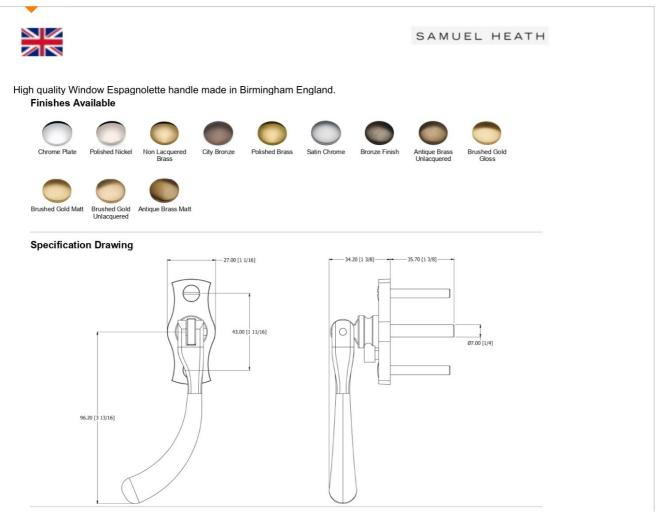
| Price inc | I. VAT, plus delivery | |
|-----------|------------------------------|---|
| Finish | (Select entry) | ~ |
| Туре | (Select entry) ~ | |
| + | Add to Basket | |





| Price inc | I. VAT, plus delivery | |
|-----------|------------------------------|---|
| Finish | (Select entry) | ~ |
| Hand | (Select entry) | |
| + | Add to Basket | |









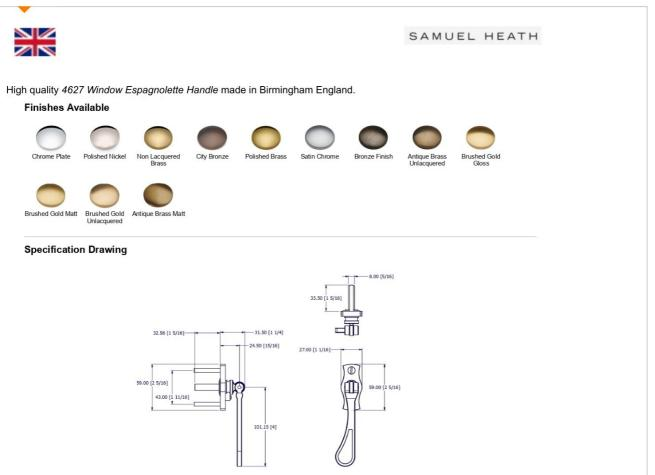
\leq SAMUEL HEATH \ge High quality 4626 Window Espagnolette Handle made in Birmingham England. Finishes Available Chrome Plate Polished Nickel Non Lacquered Brass City Bronze Polished Brass Satin Chrome Bronze Finish Brushed Gold Gloss Antique Brass Unlacquered Brushed Gold Matt Brushed Gold Unlacquered Antique Brass Matt Specification Drawing 20.00 [13/16]-26.16 [1] 43.00 [1 11/16] 7.00 [1/4] SQUARE SPINDLE 59.00 [2 5/16] C 93.25 [3 11/16]

4626 Espagnolette Handle

| FILCE IIIC | I. VAT, plus delivery | |
|------------|------------------------------|---|
| Finish | (Select entry) | ~ |
| Size | (Select entry) ~ | |
| + | Add to Basket | |







| Price inc | I. VAT, plus delivery | |
|-----------|------------------------------|---|
| Finish | (Select entry) | ~ |
| Hand | (Select entry) ~ | |
| + | Add to Basket | |

4627 Espagnolette Handle

4628 Espagnolette Handle

from £139.20

Finish

+

Price incl. VAT, plus delivery

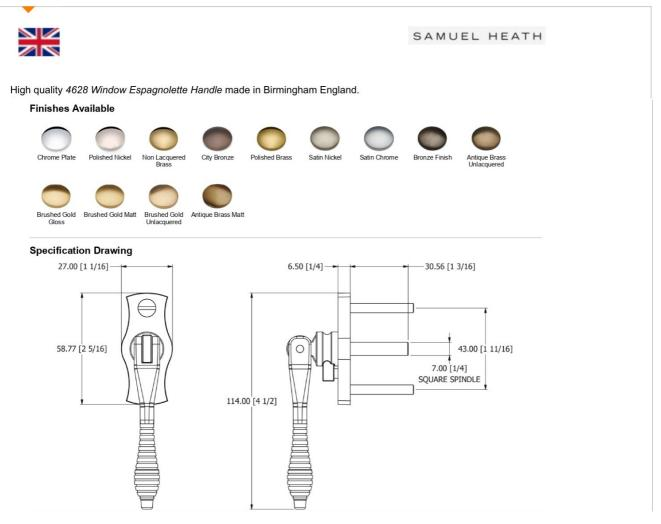
(Select entry)

Add to Basket

~

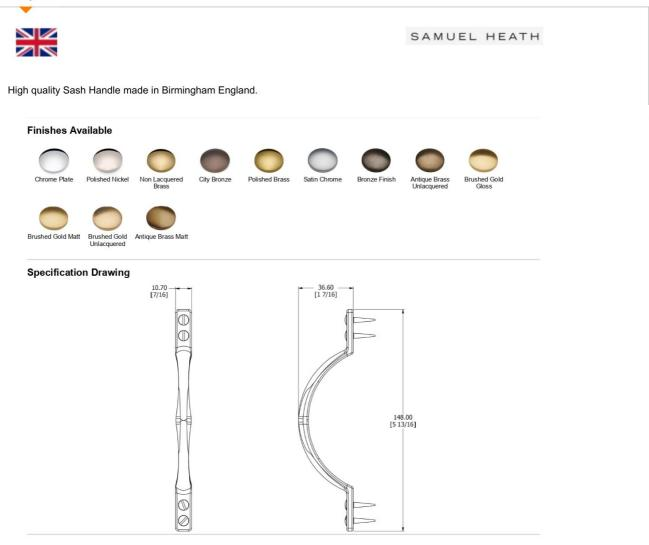












844 Sash Handle

| Price inc | I. VAT, plus delivery | |
|-----------|------------------------------|---|
| Finish | (Select entry) | ~ |
| Size | (Select entry) Y | |
| + | Add to Basket | |



1170 Sash Screw

SAMUEL HEATH

| Price incl | . VAT, plus delivery | |
|------------|-----------------------------|---|
| Finish | (Select entry) | ~ |
| Size | (Select entry) | • |
| + | Add to Basket | |

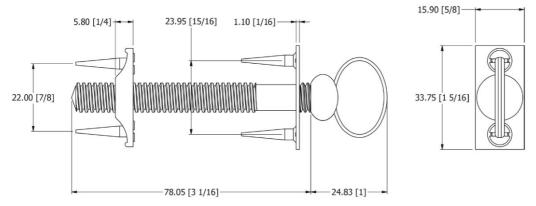


Description



High quality Sash Screw made in Birmingham England. Product Number: P1170-C Description: Sash screw, 78mm / 3/8" thread

Specification Drawing

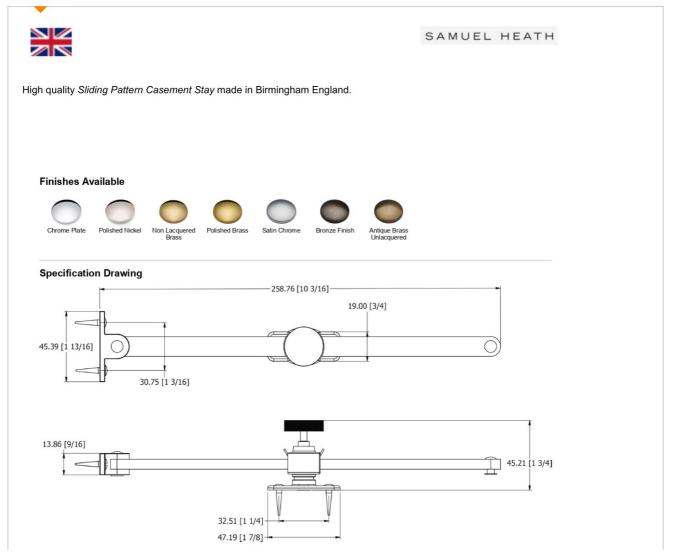


4553 Sliding Pattern Casement Stay

| from £ ⁴ Price inc | 153.60 I. VAT, plus delivery | |
|----------------------------------|----------------------------------------|---|
| Finish | (Select entry) | ~ |
| Size | (Select entry) | |
| + | Add to Basket | |





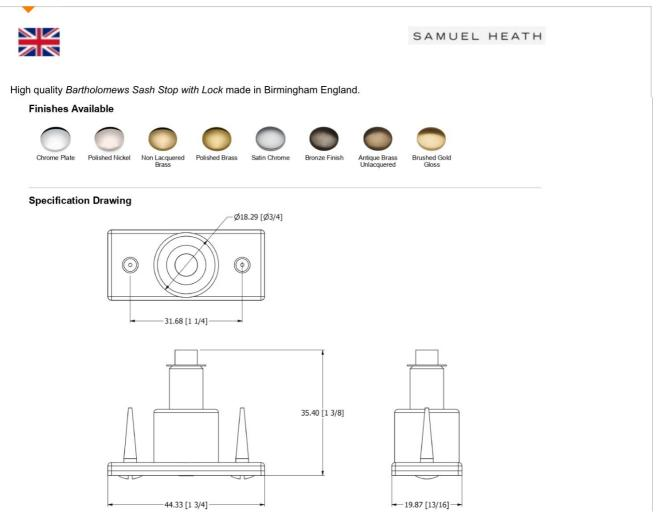


4884 Bartholomews Sash Stop with Lock

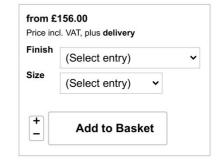
| from £ | 68.40 I. VAT, plus delivery | |
|--------|---------------------------------------|---|
| Finish | (Select entry) | ~ |
| + | Add to Basket | |





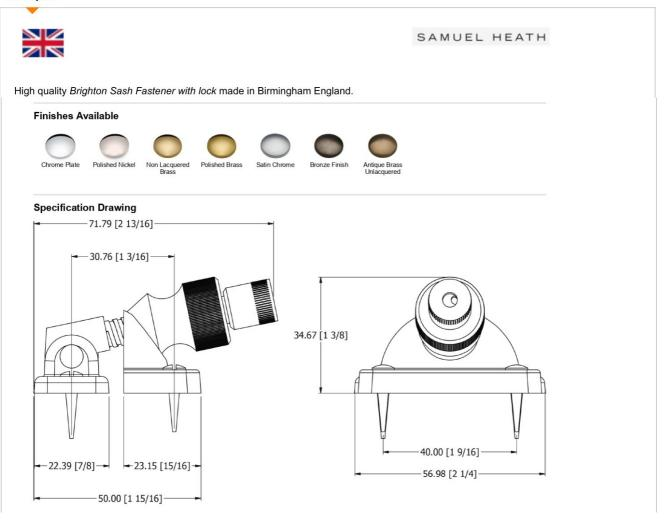


4925 Sash Fastener lock







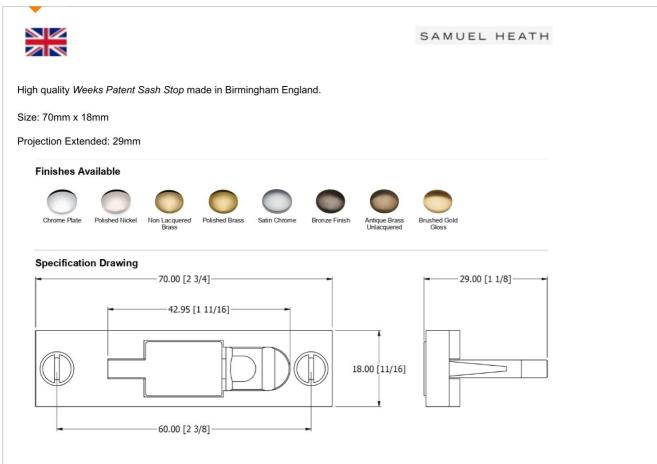




6059 Weeks Patent Sash Stop

| from £ | I. VAT, plus delivery | |
|--------|------------------------------|---|
| Finish | (Select entry) | ~ |
| + | Add to Basket | |



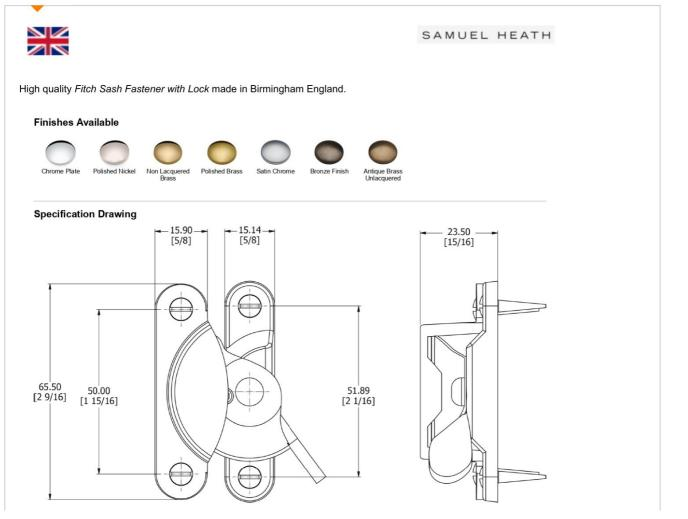




6132 Fitch Sash Fastener with Lock

| Price inc | I. VAT, plus delivery | |
|-----------|------------------------------|---|
| Finish | (Select entry) | ~ |
| Hand | (Select entry) ~ | |
| + | Add to Basket | |



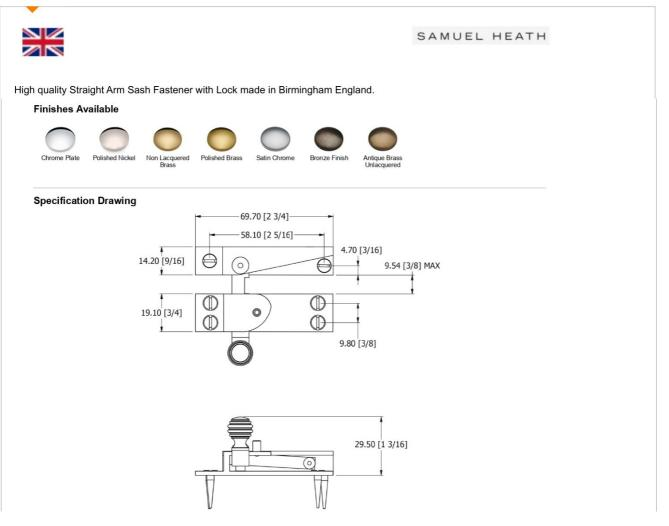


6278 Straight Arm Sash Fastener with Lock

| | I. VAT, plus delivery | |
|--------|------------------------------|---|
| Finish | (Select entry) | ~ |
| Hand | (Select entry) ~ | |
| + | Add to Basket | |





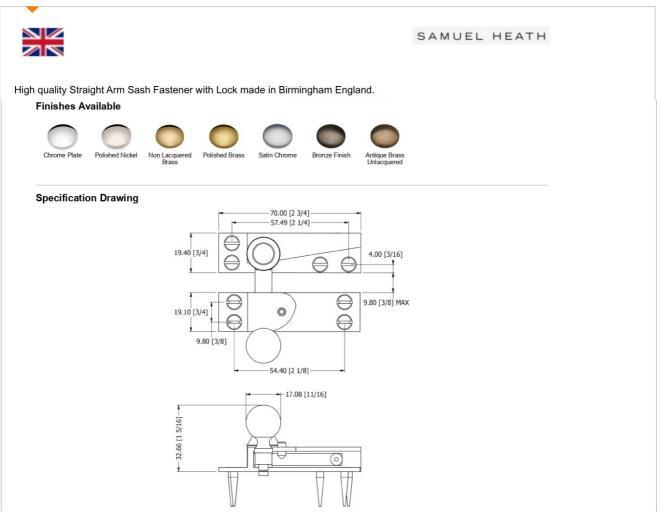


6279 Straight Arm Sash Fastener with Lock

| | I. VAT, plus delivery | |
|--------|------------------------------|---|
| Finish | (Select entry) | ~ |
| Hand | (Select entry) ~ | |
| + | Add to Basket | |







2130 Octagonal Centre Door Knob

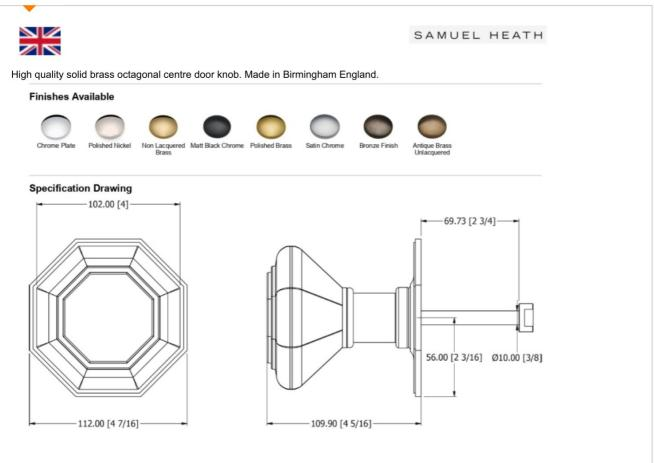
| Price inc | I. VAT, plus delivery | |
|-----------|------------------------------|---|
| Finish | (Select entry) | ~ |
| Size | (Select entry) | ~ |
| + | Add to Basket | |



Description

-0

-0

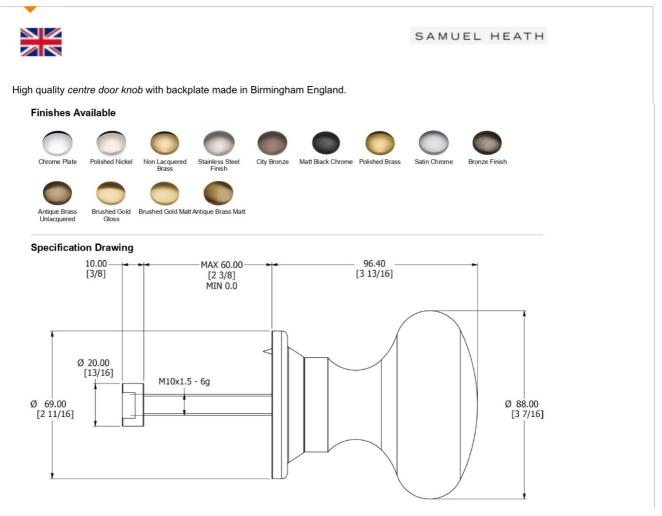




2132 Centre Knob

| Price inc | I. VAT, plus delivery | |
|-----------|------------------------------|---|
| Finish | (Select entry) | ~ |
| Size | (Select entry) | ~ |
| + | Add to Basket | |



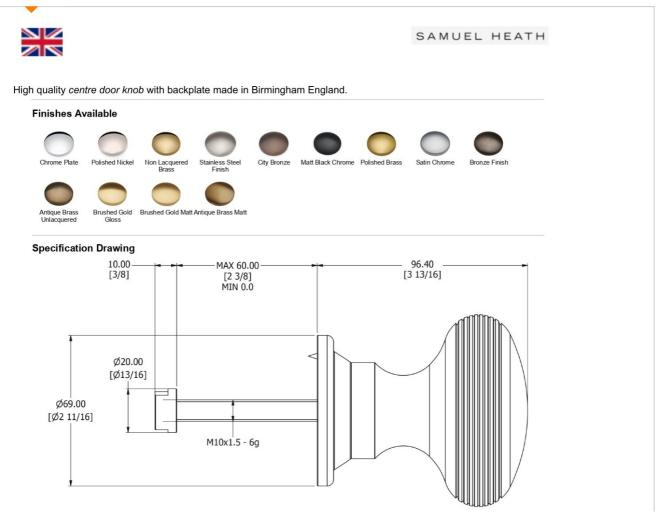




2134 Centre Knob

| Price inc | I. VAT, plus delivery | |
|-----------|------------------------------|---|
| Finish | (Select entry) | ~ |
| Size | (Select entry) | ~ |
| + | Add to Basket | |



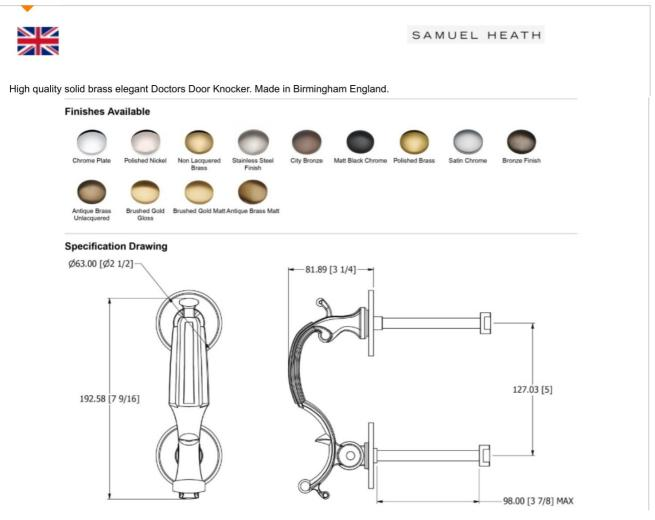






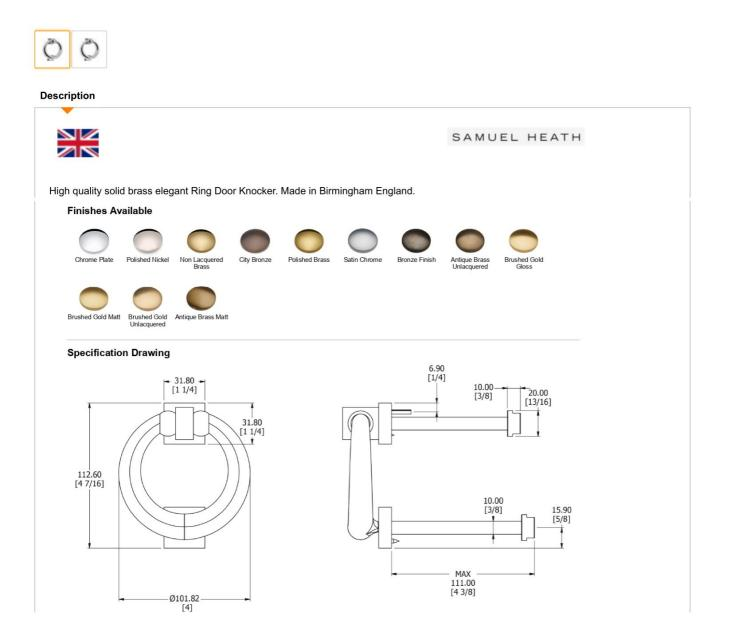
| from £3 Price inc | I. VAT, plus delivery | |
|----------------------|------------------------------|---|
| Finish | (Select entry) | ~ |
| + | Add to Basket | |



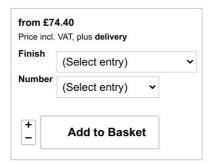


7007 Ring Door Knocker

| from £: Price inc | I. VAT, plus delivery | |
|----------------------|------------------------------|---|
| Finish | (Select entry) | ~ |
| + | Add to Basket | |




7599 door numerals











7601 Bell Push

| Price incl. | VAT, plus delivery | |
|-------------|---------------------------|---|
| Finish | (Select entry) | ~ |
| + | Add to Basket | |



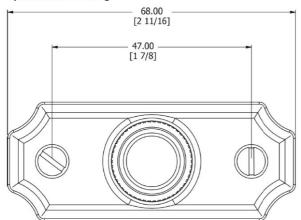
Description

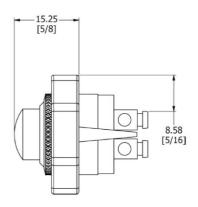
High quality *Solid brass Bell Push*. Made in Birmingham England. Available in several finishes. Length: 68mm





Specification Drawing

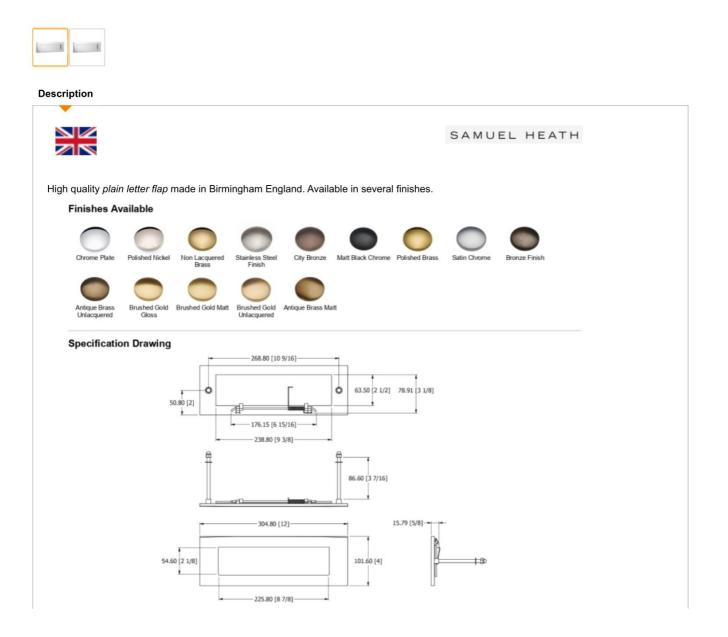




7500 letter flap

| from £3 Price inc | 360.00 I. VAT, plus delivery | |
|----------------------|----------------------------------------|---|
| Finish Size | (Select entry) | ~ |
| | (Select entry) | ~ |
| + | Add to Basket | |

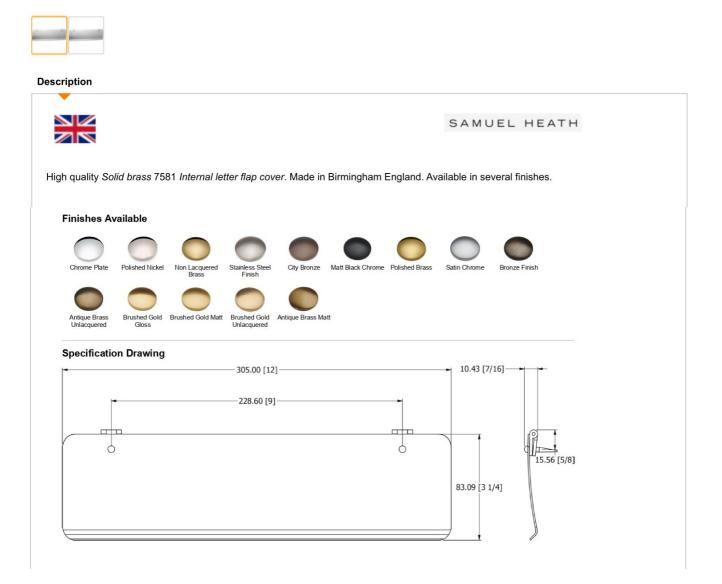




7581 Internal letter flap cover

| from £ ⁴ Price inc | 147.60 I. VAT, plus delivery | |
|----------------------------------|---------------------------------|---|
| Finish | (Select entry) | ~ |
| Size | (Select entry) ~ | |
| + | Add to Basket | |



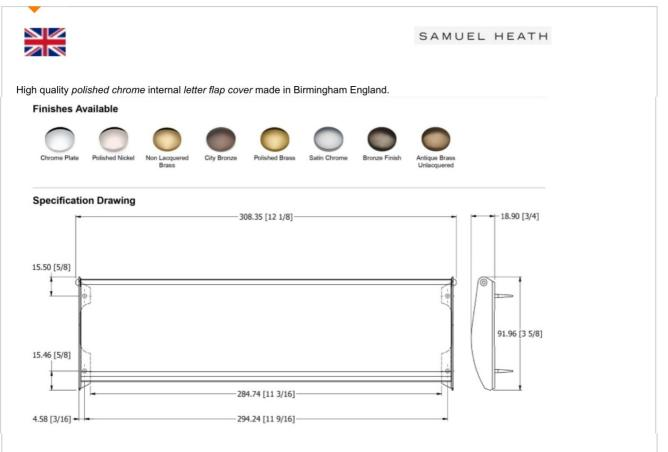


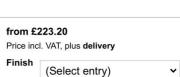
Internal letter flap cover

| from £ ⁴ Price inc | 1 39.20 I. VAT, plus delivery | |
|----------------------------------|------------------------------------------------|---|
| Finish | (Select entry) | ~ |
| + | Add to Basket | |







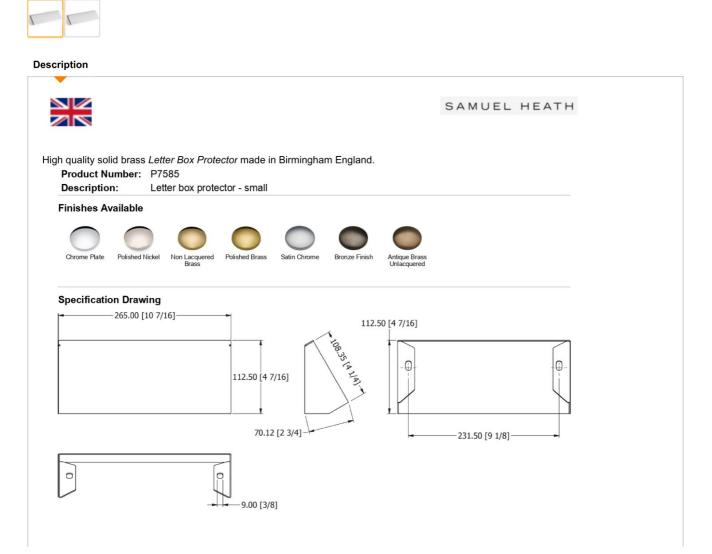


(Select entry)

Add to Basket

~





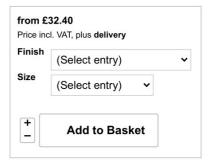
Letter Box Protector

Size

+

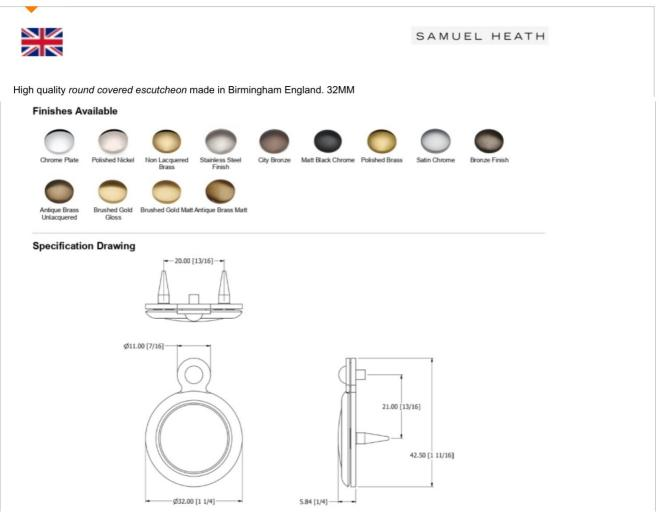
-

2395 Round Escutcheon











2398 Ribbed Escutcheon

| | No otal transferration englished and a second se | |
|--------|-----------------------------------------------------------------------------------------------------------------|---|
| Finish | (Select entry) | ~ |
| Size | (Select entry) ~ | |
| + | Add to Basket | |

SAMUEL HEATH



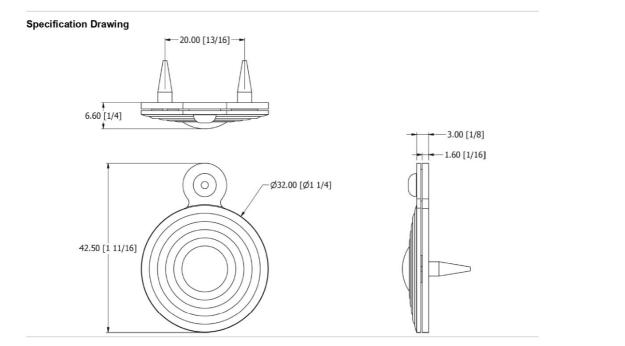
Description

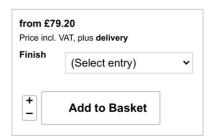


High quality ribbed covered escutcheon made in Birmingham England. 32MM.

Finishes Available

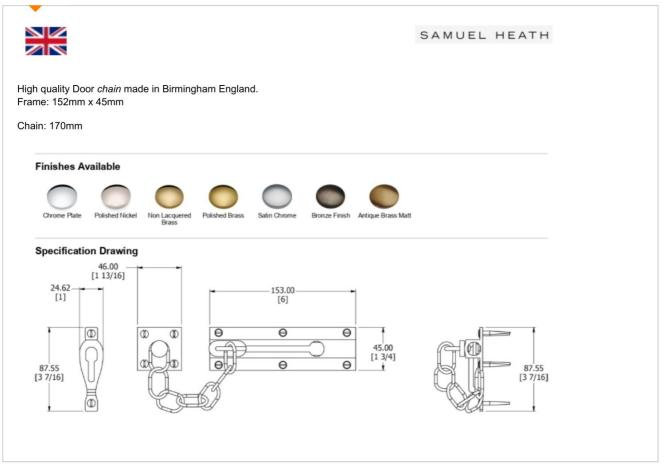












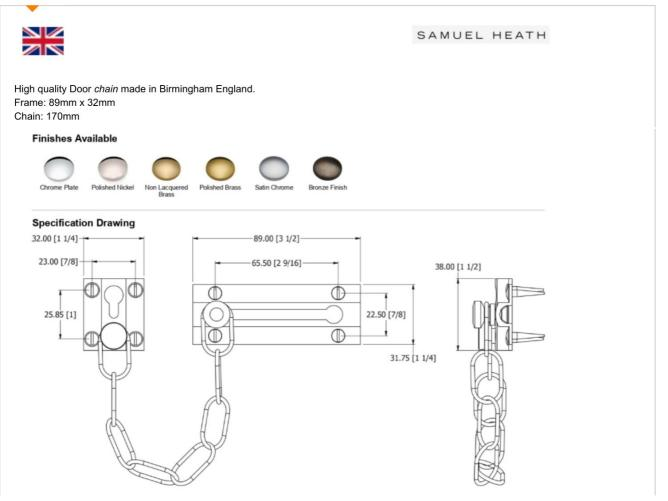
4006 door chain



| | | 0 |
|---|----|---|
| | | |
| 6 | S | |
| R | 6/ | |

| Price incl. | VAT, plus delivery | |
|-------------|---------------------------|---|
| Finish | (Select entry) | ~ |
| + | Add to Basket | |



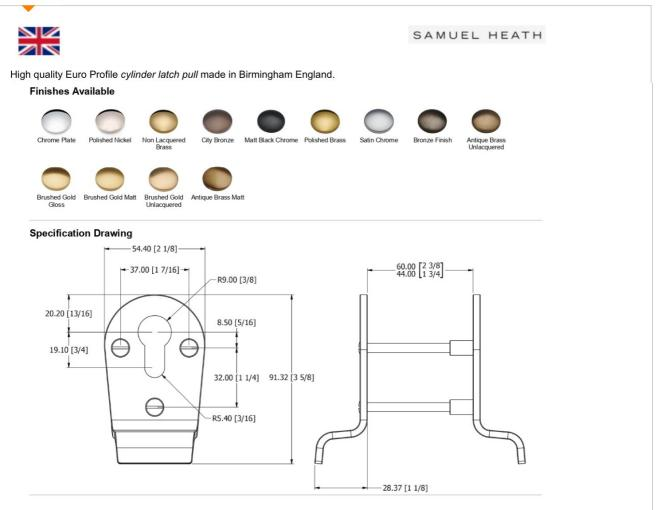


7802 Cylinder Latch Pull

| Price inc | I. VAT, plus delivery | |
|-----------|------------------------------|---|
| Finish | (Select entry) | ~ |
| + | Add to Basket | |





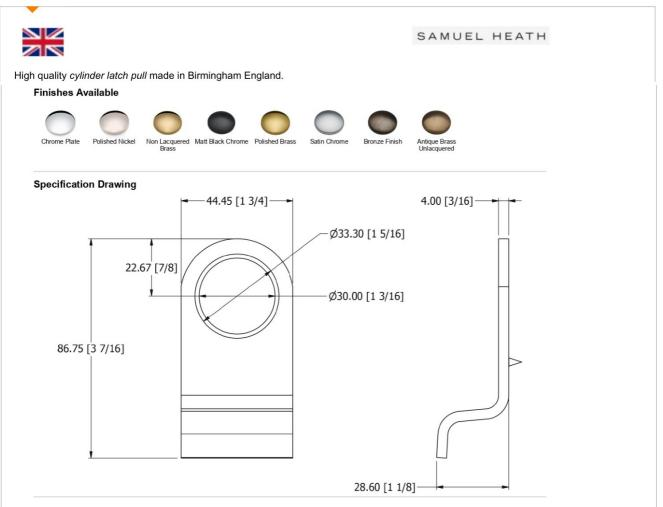


7800 Cylinder Latch Pull

| from £ | 5 6.40 I. VAT, plus delivery | |
|--------|-----------------------------------------------|---|
| Finish | (Select entry) | ~ |
| + | Add to Basket | |



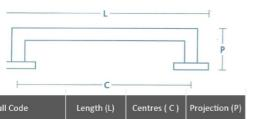




Classics in Chrome

| H 3009/ 3090 | | H C C | 3097 W | | | Code 4063/B | Diameter (D) | Projection (P) 25mm | Base (B) |
|---------------------------------|--------------------|------------------------|------------------------|----------------|-------------|----------------|--------------|------------------------|----------|
| Pull rear fixing Code | Width (W) | Centres (C) | | Projection (P) | B ─── | 4063/C | 32mm | 32mm | 32mm |
| 3089/A 3090/A | 56mm 92mm | 38mm 76mm | 32mm 40mm | 18mm 21mm | ⊢_ D | 4063/D | 38mm | 38mm | 38mm |
| Dull with seven halos Cada | 14/2-Job /14/1 | | Decidation (D) | | \bigcap | Code | Diameter (D) | Projection (P) | Base (B) |
| Pull with screw holes Code 3097 | Width (W) 98mm | Height (H) 49mm | Projection (P) 20mm | | Р | 2324/B | 25mm | 37mm | 27mm |
| 3037 | 301111 | 4311111 | 2011111 | | | 2324/C | 32mm | 44mm | 32mm |
| | 11-1-1-0 /14 | Devis at a star | Mariah And | | — B — | 2324/D | 38mm | 55mm | 38mm |
| Kitchen Catch O899 | Height (H) 57mm | Projection (P) 49mm | Width (W) | | D | Code | Diameter (D) | Projection (P) | Base (B) |
| 0039 | 571111 | 45/000 | 2011111 | | \bigcirc | 3004/H | 25mm | 26mm | 27mm |
| Kitchen Turn | Height (H) | Projection (P) | Width (W) | | P | 3004/I | 32mm | 33mm | 32mm |
| 0818A | 59mm | 35mm | 45mm | | | 3004/J | 38mm | 37mm | 38mm |
| | | | 5 | 1 | 1 | 1 | | | |





128mm

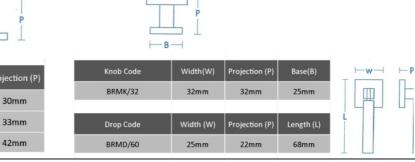
203mm

305mm

153mm

228mm

337mm



w

H.E.Savill . England

BRM/128

BRM/203

BRM/305

Classics in Chrome



H.E.Savill . England